November 2020





By attending this presentation and receiving this document, you are agreeing to be bound by the following limitations. Any failure to comply with these restrictions may constitute a violation of applicable securities laws and/or may result in civil, administrative or criminal liabilities.

This document is strictly confidential and is being furnished to you solely for your information. It may not be reproduced, or redistributed to any other person, and it may not be published, in whole or in part, for any purpose.

The information contained in this presentation ("Presentation") has been prepared by Inmobiliaria Colonial, SOCIMI S.A. (the "Company") and has not been independently verified and will not be updated. No representation, warranty or undertaking, express or implied, is made as to, and no reliance should be placed on, the fairness, accuracy, completeness or correctness of the information or opinions contained herein and nothing in this Presentation is, or shall be relied upon as, a promise or representation. None of the Company nor any of its employees, officers, directors, advisers, representatives, agents or affiliates shall have any liability whatsoever (in negligence or otherwise, whether direct or indirect, in contract, tort or otherwise) for any loss howsoever arising from any use of this Presentation or its contents or otherwise arising in connection with this Presentation.

This Presentation is for information purposes only and is incomplete without reference to, and should be viewed solely in conjunction with, the oral briefing provided by the Company and the Company's publicly available information. The information and opinions in this presentation are provided as at the date hereof and subject to change without notice. It is not the intention to provide, and you may not rely on these materials as providing, a complete or comprehensive analysis of the Company's financial or trading position or prospects.

This Presentation does not constitute investment, legal, accounting, regulatory, taxation or other advice and does not take into account your investment objectives or legal, accounting, regulatory, taxation or financial situation or particular needs. You are solely responsible for forming your own opinions and conclusions on such matters and for making your own independent assessment of the Company. You are solely responsible for seeking independent professional advice in relation to the Company. No responsibility or liability is accepted by any person for any of the information or for any action taken by you or any of your officers, employees, agents or associates on the basis of such information.

This Presentation contains financial information regarding the businesses and assets of the Company. Such financial information may not have been audited, reviewed or verified by any independent accounting firm. The inclusion of such financial information in this Presentation or any related presentation should not be regarded as a representation or warranty by the Company, its affiliates, advisors or representatives or any other person as to the accuracy or completeness of such information's portrayal of the financial condition or results of operations by the Company and should not be relied upon when making an investment decision. Certain financial and statistical information in this document has been subject to rounding off adjustments. Accordingly, the sum of certain data may not conform to the expressed total.

Certain statements in this Presentation are forward-looking. By their nature, forward-looking statements involve a number of risks, uncertainties and assumptions which could cause actual results or events to differ materially from those expressed or implied by the forward-looking statements. These include, among other factors, changing economic, business or other market conditions, changing political conditions and the prospects for growth anticipated by the Company's management. These and other factors could adversely affect the outcome and financial effects of the plans and events described herein. Forward-looking statements contained in this Presentation and based upon past trends or activities should not be taken as a representation that such trends or activities will continue in the future. The Company does not undertake any obligation to update or revise any forward-looking statements, whether as a result of new information, future events or otherwise.

The market and industry data and forecasts included in this Presentation were obtained from internal surveys, estimates, experts and studies, where appropriate as well as external market research, publicly available information and industry publications. The Company, it affiliates, directors, officers, advisors and employees have not independently verified the accuracy of any such market and industry data and forecasts and make no representations or warranties in relation thereto. Such data and forecasts are included herein for information purposes only. Accordingly, undue reliance should not be placed on any of the industry or market data contained in this Presentation.

NEITHER THIS DOCUMENT NOR ANY OF THE INFORMATION CONTAINED HEREIN CONSTITUTES AN OFFER OF PURCHASE, SALE OR EXCHANGE, NOR A REQUEST FOR AN OFFER OF PURCHASE, SALE OR EXCHANGE OF SECURITIES, OR ANY ADVICE OR RECOMMENDATION WITH RESPECT TO SUCH SECURITIES.



01	Highlights
02	Covid-19 Impacts
03	Market Update
04	Operational performance
05	Financial performance
06	Non Financial Highlights - ESG
07	Strong Resilience through Core CBD
08	Conclusion




# PRESENTING MANAGEMENT TEAM




Pere Viñolas
Chief Executive Officer



Carmina Ganyet
Corporate Managing Director



Carlos Krohmer
Chief Corporate Development Officer



Solid results with resilient Q3





### STRONG FINANCIAL RESULTS

- > Gross Rental Income of €260m, +0.4% like-for-like
- > Net Rental Income +3% like-for-like
- > Net Rental Income Offices. +4% like for like
- > Recurring earnings of €112m, +8% YoY
- > Recurring EPS of €22.10cts. per share, +8% YoY

### SOLID FUNDAMENTALS - RESILIENT PRIME POSITIONING

- > Office Collection Rates of 98% (100% in Paris)
- > Occupancy of 96% (97% in Madrid)
- > Letting activity ongoing with good terms
- > Positive Release Spreads and Rental Growth
- > Project Pipeline with 34% pre-lets

### **CAPITAL ALLOCATION - FLIGHT TO QUALITY**

- > €2bn of new debt issuances (€1bn bonds) & Liability Management
- > Disposal of > €240m Non-Core assets in Q2 & Q3
- > Disposal prices confirming June 2020 appraisals
- > Estimate of further disposals of around €300m

# 01 Highlights

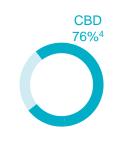
# Solid fundamentals driving profitability

- > Recurring EPS growth of +8%
- > NRI like for Like growth of +3%
- > Offices NRI like for like of +4%

Profit & Loss - €m	09/20	YoY Var
Recurring Net Profit	€112m	+8%
Recurring EPS	22.10 €Cts/share	+8%

Outstanding GRI like for like	09/20	YoY Var
Group like-for-like <sup>1</sup>	€260m	+0.4%
Offices Like-for-Like <sup>1 &amp; 3</sup>	€254m	+2%
Madrid like-for-like <sup>1</sup>		+5%
Barcelona like-for-like <sup>1</sup>		+7%
Paris like-for-like <sup>1</sup>		(0.3%)
Outstanding NRI like for like	09/20	YoY Var
Group like-for-like <sup>1</sup>	€245m	+3%
Offices Like-for-Like <sup>1 &amp; 3</sup>	€241m	+4%
Madrid like-for-like <sup>1</sup>		+12%

# **Unparalleled Prime Positioning**








Colonial









**Biome** 



Campus Méndez Álvaro

+10%

(0.6%)



Velázquez Padilla



Miguel Ángel, 23

Barcelona like-for-like<sup>1</sup>

Paris like-for-like<sup>1</sup>

EPRA like-for-like variance based on EPRA BPR methodology

Office portfolio in operation with Leed & Breeam certificates

Office portfolio + Prime retail of Galeries Champs Elysées and DAU Pedralbes

Figures adjusted by logistic and Q3 sales

# 01 Highlights

# Solid fundamentals driving operational performance

Colonial

- > Healthy Vacancy levels with high collection rate
- > Double digit Release Spread & Ongoing Rental Growth
- > Strong CBD positioning with high Paris exposure

Solid Fundamentals	09/20
EPRA Vacancy	4%
Office Collection Rate Q3 20	98%
Total Collection Rate Q3 20	96%
Volume of sq m signed	68,847
# transactions signed	49

# **Unparalleled Prime Positioning**



# **Capturing Rental Price Increases**

Double-digit release Spread <sup>1</sup>	+25%
Barcelona	+51%
Madrid	+20%
Paris	+14%
Sustained rental growth <sup>2</sup>	+5%
Barcelona	+7%
Madrid	(1.6%)
Paris	+10%



Louvre-Saint-Honoré



/larceau



Biome



Campus Méndez Álvaro



Velázquez Padilla



Miguel Ángel, 23

- (1) Rental prices signed vs previous rents
- 2) Rental prices signed vs ERV 12/19
- (3) Office portfolio in operation with Leed & Breeam certificates
- (4) Figures adjusted by logistic and Q3 sales



Limited Covid-19 impact YTD

# **Colonial**

# Proactive management in key areas of the company

MARCH	APRIL	MAY	JUNE	JULY	SEPTEMBER	OCT / NOV
Implementation of covid-19 protocol within our buildings	Increased liquidity  through the signature of 200€m sustainable loan	Rating agencies S&P and Moody's confirm credit rating, BBB+ and Baa2	Pre-letting of Marceau Goldman Sachs	Solid Q2 20 Results	Sale of 2 noncore assets in Barcelona	€500m Bond Issuance Colonial Launch of €300m Liability Management at Colonial
Disposal of 2 non- core assets with >20% premium	More than 3,000 sqm signed, +10% vs ERV +50% release spread	500€m of bond issuance, increasing liquidity above €2,500m	Agreements fully reached with clients in Spain	500€m of bond issuance SFL	€161m Liability Management at SFL level	Signing of a new "Credit facility" financing line of €1000m
Postponement  of capex program  €60M  (Mendez Alvaro)		Release of Q1 results, with vacancy rate at 2%	Stable dividend of 20 €Cts /share approved by AGM	Logistics Disposal  Settlement of Call  Option signed in  2019		

# 02 Covid-19 ImpactsCOVID 19 – Collection rates Q3



- > 100% Paris Offices
- > 98% Group Offices
- > 96% Group All Products

### **COLLECTION RATES DURING COVID-19**



# 02 Covid-19 Impacts

# Colonial

COVID 19 – Agreements & discounts

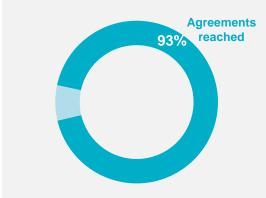
- > Agreements almost finalized Only 1 file in France left
- > Discounts in very limited cases: 3% impact YTD on annual GRI
- > Early for visibility of impacts of second wave

# STATUS OF CLIENT CONVERSATION Clients negotiations Status **Clients with** conversations 41% There of agreed Agreements reached

### **NEGOTIATION RESULTS YTD**

Q2 & Q3 with high levels of rent collection

- Default of payments below 0.5%
- > Colonial's client base mainly big companies with very limited exposure to small tenants



# Limited impact on P/L

- 100% of negotiations in Spain finalised
- > 1 client agreement remaining in France
- > Agreements reached YTD with €10m of discount
- > 3% impact YTD on annual Group GRI
- > Potential additional impacts from second wave



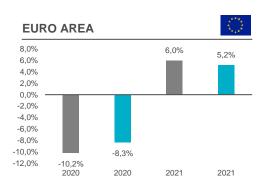
Scarcity in Prime Product

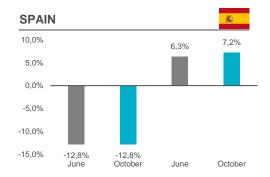
# Colonial

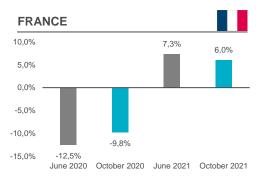
# Macroeconomic update

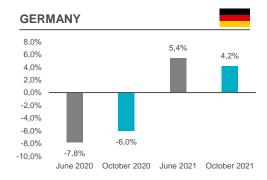
- > The International Monetary Fund ("IMF") updated its GDP projections per country on October 16, 2020
- > Forecasts for most countries (including France) have improved for 2020, but with slightly weaker recovery in 2021
- > Spain remains with sharp contraction in 2020, but with improved recovery next year

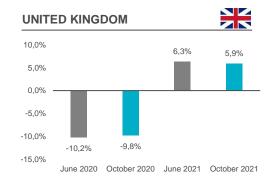
# **GLOBAL GDP IMF ESTIMATES (June vs October estimates)**

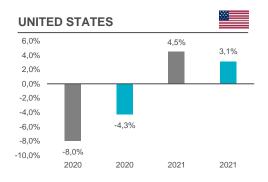












### 03 Market

# Colonial

# Rental Markets - Scarcity of High Quality Product

- > Grade A stock in CBD very low in every city
- > Grade A availability in Barcelona and Paris below 1%
- > Grade A availability in Barcelona at 8,000 sqm and in Paris and Madrid at 60,00 sqm each



Source: Cushman & Wakefield

# 03 Market Rental Markets

Colonial

- > Release of lockdowns in Q3 with immediate impact on economic activity
- > Q3 CBD take-up with more than 60% increase Quarter on Quarter in Spain
- > Paris CBD with close to 300.000 sqm of quarterly take-up

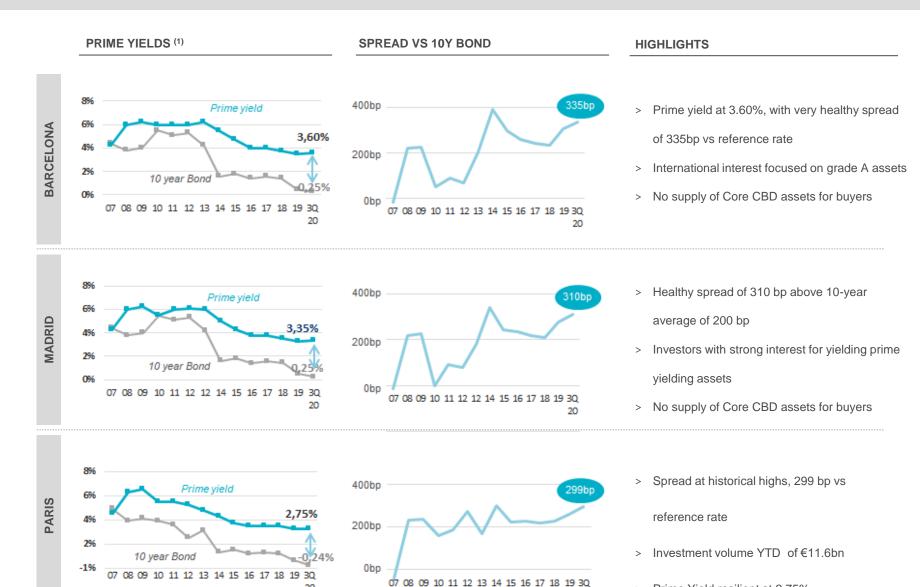


# Colonial

Prime Yield resilient at 2.75%

17

# Investment Markets – prime remains resilient



<sup>(1)</sup> Market consultants in Spain report gross yields and in France they report net yields 10 year Bond as of 31 December 2019

Source: JLL, CBRE & Bloomberg



Unparalleled exposure to CBD

# Operational performance Letting activity remains solid in 2020YTD





- 1) Annualized figures of signed contracts
- (2) Maturity until expiry of the contract
- 3) Financial vacancy calculated according to EPRA methodology Office Portfolio
- (4) Rental prices signed vs previous rents

# 04 Operational performance



Letting activity remains solid in Covid Period (Q2 20 & Q3 20)

- > More than 26,000 sqm signed in Q3 2020
- > Covid19 (Q2 & Q3) quarters with higher letting activity higher than Q1 2020 (PreCovid)
- > Solid rental levels with healthy maturities

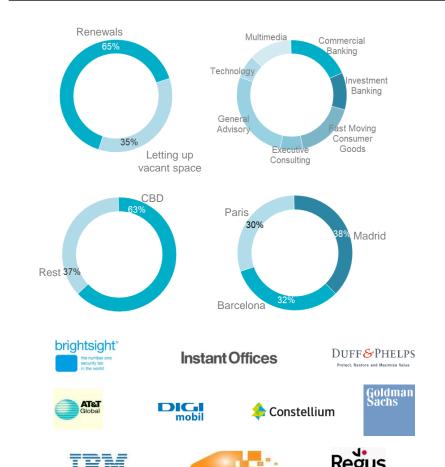
### **SQM SIGNED 2020 YTD**

Q1 2020 – Pre Covid	Madrid & Barcelona 12,398	<u>Paris</u> 1,141	<u>Group</u> 13,539
Q2 2020 - Post Covid	14,186	14,523	28,709
Q3 2020 - Post Covid	24,574	2,026	26,600

### KPIs COVID19 - 2Q & 3Q YTD

	Madrid & Barcelona	<u>Paris</u>	Group
First Exit	3 years	8 years	8 years
Maturity <sup>1</sup>	7 years	11 years	11 years
Release Spread	+28%	+14%	+26%
ERV Growth	flat	+11%	+5%

### LETTING COVID19 - 2Q & 3Q YTD



# **Colonial**

### **GROWTH ON SIGNED RENTS<sup>1</sup>**

# Diagonal 609



Sant Cugat



Castellana 163



Lopez de Hoyos



Marceau



**Torre BCN** 



**Washington Plaza** 



**Torre BCN** 



### **RELEASE SPREAD<sup>2</sup>**

Via Augusta



Washington Plaza



Almagro 9



**Martínez Villergas** 



**Diagonal 609-615** 



Lopez de Hoyos



Travesera 11



Castellana 52



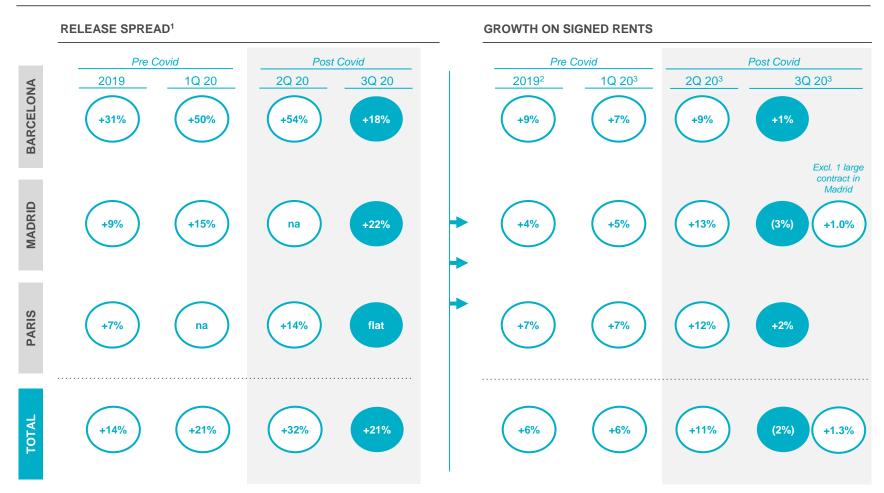
- 1) Signed rents vs 12/19 ERV (new lettings & renewals)
- (2) Signed rents vs previous contracts (renewals)

# 04 Operational performance Rental Price levels remain solid

Colonial

- > Price levels remain solid in every segment
- > Releases Spreads double digit
- > Signed Prices vs ERVs remain with positive momentum

### SOLID INCREASE IN RENTAL PRICES



- (1) Signed rents vs previous contracts (renewals)
- 2) Signed rents vs 12/18 ERV (new lettings & renewals)
- (3) Signed rents vs 12/19 ERV (new lettings & renewals)

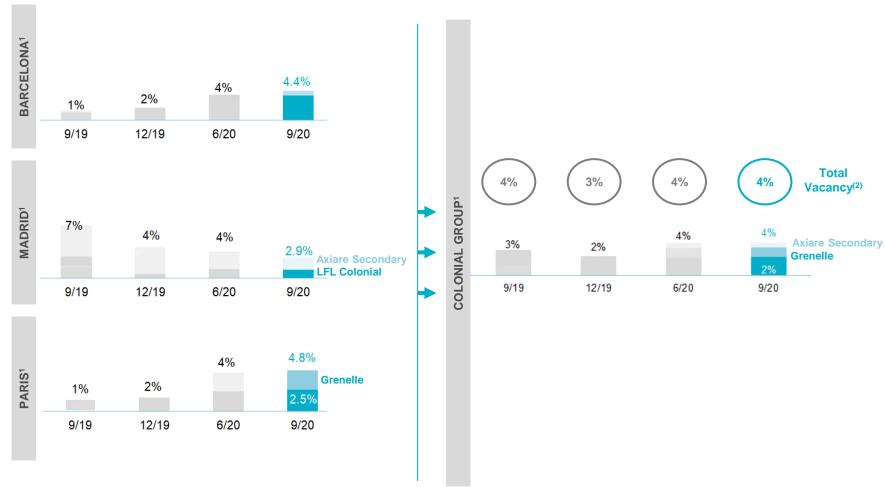
# **04** Operational performance



Vacancy at very healthy levels in every segment

- > Group & Office portfolio vacancy at a healthy 4%
- > Significant quarter on quarter improvement in Madrid with a vacancy below 3%
- > Paris at 2.5% excluding 103 Grenelle entry into operation

### **EPRA VACANCY**



- 1) EPRA Vacancy office portfolio
- (2) EPRA Vacancy including all uses

# **04** Operational performance

Colonial

Vacancy at very healthy levels in every segment

- > Strong decrease of Madrid vacancy, standing below 3%
- > Current available space located in secondary areas
- > Group Vacancy stable between 3-4%

### **EPRA VACANCY**



<sup>(1)</sup> EPRA Vacancy office portfolio

<sup>(2)</sup> EPRA Vacancy including all uses



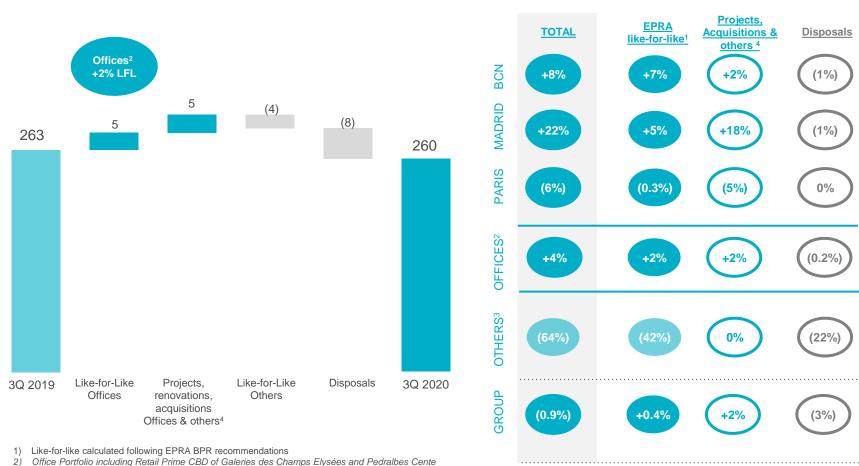
Solid financials underpinned by high quality assets

# 05 Financial performance Strong top line growth

Colonial

- > Gross Rental Income (0.9%) and +0.4% like for like
- > Office portfolio GRI +4% and +2% like for like
- > Madrid and Barcelona with outstanding GRI growth

### GROSS RENTAL INCOME - €M



- Logistic Portfolio, Axiare Retail Secondary and Hotel Indigo in Paris
- Acquisitions, projects & refurbishments & indemnities due to client rotation

# Colonial

Volume

(0.9%)

Like-for-like rental growth price driven

- > Like-for-like growth largely driven by rental price increases
- > Barcelona fully price driven
- > Madrid growth driven by a combination of price and volume

### GROSS RENTAL INCOME - €M

### GRI LIKE-FOR-LIKE OF +0.4%

- Madrid with +5% like-for-like Important rental price increases combined with solid letting up of vacant spaces
- Barcelona with +7% like-for-like

# **DFFICES**<sup>2</sup> Fully rental price driven Paris with (0.3%) like-for-like BCN +7% Rental price compensates volume decrease MADRID +5% **PARIS** (0.3%)<sup>1</sup> Like-for-like variance calculation based on EPRA best practice methodology <sup>2</sup> Office portfolio + Prime retail of Galeries Champs Elysées and Pedralbes Centre

STRONG EPRA LIKE-FOR-LIKE GROWTH

**Price** 

+1.3%

**EPRA like-**

for-like1

+0.4%

+2%

TOTAL

<sup>27</sup> 

# 05 Financial performance NRI offices at +4% like for like



- > Net Rental Income, +3% like for like
- > Net Rental Income Offices +4% like for like
- > Barcelona and Madrid with double digit NRI like for like growth

# LIKE-FOR-LIKE VARIANCE1 - NRI

# LFL IN NET RENTAL INCOME FURTHER STRENGTHENED **NRI GROWTH GRI NRI** TOTAL +0.4% +3% +3% **LFL** 245 OFFICES<sup>2</sup> +2% 240 +4% BCN +10% MADRID +5% +12% 3Q 20 3Q 19 **PARIS** (0.3%)(0.6%)

<sup>&</sup>lt;sup>1</sup> Like-for-like variance calculation based on EPRA best practice methodology


<sup>&</sup>lt;sup>2</sup> Office portfolio + Prime retail of Galeries Champs Elysées and Dau Pedralbes

# Colonial

# Logistics disposal – Execution of Call Option confirmed

- > Settlement of Call Option signed in 2019
- > €100m cash proceeds in July
- > €64m cash proceeds in Q4 2020

### LOGISTICS PORTFOLIO DISPOSAL



### LOGISTICS PORTFOLIO DISPOSAL - SECOND PHASE

In August 2019 Colonial signed the disposal of its logistics portfolio which included a call option for part of them

In July 2020, the call option has been executed:

- > It includes 7 assets with 159,000 sqm in the first and second ring of Madrid
- The assets include more than 150 decks, cross docking warehouses and more than 1,000 parking units
- > The 7 assets have Bream or Lead energy efficiency certificates

# **Settlement of Call Option signed in 2019**

- > €100m cash proceeds in July 2020
- > €64m cash proceeds in Q4 2020

# Disposal of secondary assets in Barcelona

Colonial

- > Disposal of 2 secondary assets in Barcelona
- > 2 assets amounting a total of 18,150 sqm with environmental certifications
- > Real Estate value creation 1.7x on acquisition price

# Colonial continuing with its industrial strategy

> Colonial's industrial asset management strategy:

# Plaza Europa 40 42:

- > Opportunistic investment in December 2014
- > Mono tenant asset with high reversion potential
- > Contract renewed during 2019 with high double digit reversion

### Berlin/ Numancia:

- > Located in a residential area not attracting CBD clients
- > Asset repositioning with selective capex
- > Rental contracts updated during the last 3 years capturing the reversion of the rents for the sub-market

# Flight to quality with selective disposals



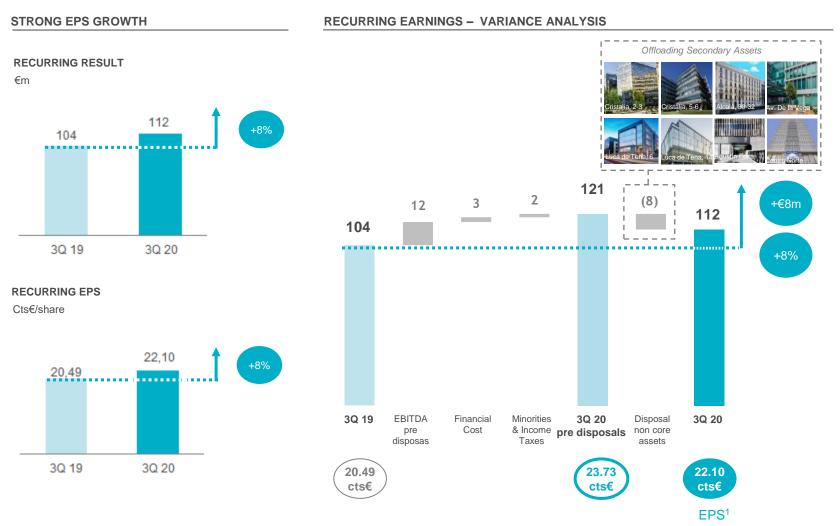




# 05 Financial performanceProfitable growth with enhanced quality

**Colonial** 

- > High recurring EPS growth, +8% YoY
- > NRI growth the main profit driver
- > Non-Core Disposals enhancing the quality of returns



# Profitable growth with enhanced quality

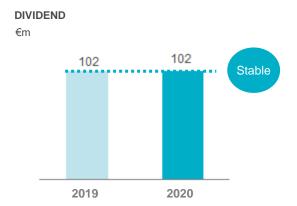
Colonial

- > Recurring Earnings of +8% YoY
- > Recurring EBITDA, +2%
- > Stable dividend based on solid cash flow generation

### **PROFIT & LOSS ACCOUNT**

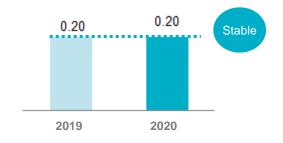
Results analysis - €m	3Q 2020	3Q 2019	Var.
Gross Rents	260	263	+0.4% LFL
Recurring EBITDA	213	210	+2%
Recurring financial result	(64)	(67)	
Income tax expense & others - recurring	(11)	(9)	
Minority interests - recurring	(26)	(29)	
Recurring Earnings	112	104	+8%
Asset revaluation & Capital Gains	(104)	362	
Non-recurring financial result & MTM	(9)	(7)	
Income tax & others - non-recurring	3	(7)	
Minority interests - non-recurring	3	(59)	
Profit attributable to the Group	5	393	(99%)
Recurring Earnings - €m	112	104	+8%
Nosh (mm)	508		-
EPS recurring - Cts€/share	22.10	20.49	+8%

### STRONG DPS GROWTH



# **DIVIDEND PER SHARE**

Cts€/share



Ongoing access to debt markets and liquidity

**Colonial** 

- > Confirmed BBB+ Rating by S&P facilitating good access to debt markees
- > €1.000m successful bond issuances in France and Spain
- > €1,000m new revolving credit facility

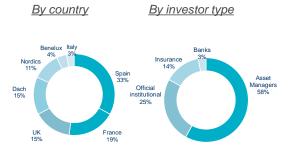
# Successful issuance in bond market ✓ €500m ✓ 1.5% fixed coupon ✓ 7 years maturity ✓ 4x oversubscription ✓ 60% allocation in France



# **Bond issuance in Spain**

### Successful issuance in bond market

- √ €500m
- √ 1.35% fixed coupon
- √ 8 years maturity
- ✓ Strong support, 3x oversubscription



### **New Credit Facility**

### Improvement of the financial flexibility

- ✓ New Sustainable €1,000m credit facility
- ✓ Structured in 2 tranches:
  - √ €500m due in 2025
  - ✓ €500m with flexible maturity until 2027
- ✓ Club Deal format including national and international institutions
- ✓ Replacement of previous €875m credit facility
   maturing in 2022 &2023
- ✓ Interest linked to ESG benchmark

# A solid capital structure

Colonial

- > Long-term financing profile with extended debt maturities
- > €2.4Bn of liquidity covering debt maturities until 2024
- > A solid financial structure with competitive financing costs

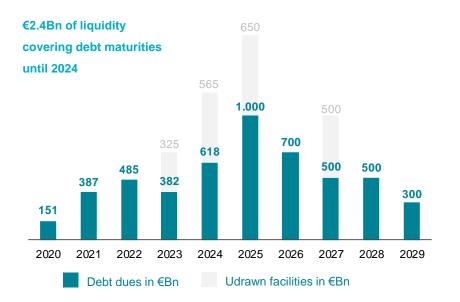
### **Extension of Debt Maturities**

. Bond issuance SFL: 2021/22 ---> 2027

II. Bond issuance Spain: 2023/24 ---> 2028

III. New Credit Facility: 2022/23 ---> 2025/27

# Maturity profile of debt facilities - €Bn



### A Solid Financial Structure

31/12/2019	30/09/2020
€4,609m	€4,576m
36.1%	36.5%
	13.1x
	€125m
	<u>€1,915m</u>
	€2,040m
	<u>€447m</u>
	€2,362m
)	5.2 years
	95%
	1.71%
	€4,609m 36.1%

<sup>(1)</sup> Net Debt / Ebitda calculation as follows:

Net Debt adjusted for the projects under development multiplied by LTV (as these projects are not yet income contributing but already (partially) financed on the balance sheet).

Ebitda based on latest reported EPRA Topped-up Net annualized rent

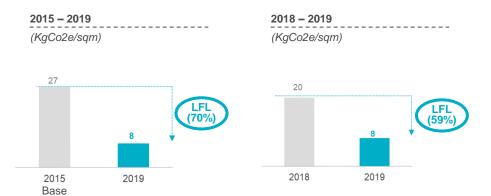


Strong Commitment on ESG & Decarbonization

### **COLONIAL ALIGNED WITH PARIS AGREEMENT**

- > Objective of carbon neutral portfolio in 2050
- > Objective of a 75% carbon reduction until 20301

### CARBON EMISSIONS - PORTFOLIO LIKE FOR LIKE





Year



#### SIGNIFICANT REDUCTION OF THE CARBON FOOTPRINT

#### **SCOPE 1, 2 & 3 – ABSOLUTE FIGURES-** (tCO2e)



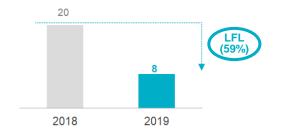
#### SCOPE 1 & 2 - FIGURES LIKE FOR LIKE

#### CARBON EMISSIONS - (tCO2e)



#### CARBON EMISSIONS- (KgCo2e/sqm)

#### Portfolio like for like





#### **GREEN FINANCING**

#### New sustainable credit line amounting €1bn

- The sustainable nature of the loan acknowledges the positive impact of Colonial's ESG strategy
- > Substitutes previous loans and extends maturities to 2025 and 2027
- > The new line of credit is sustainable as its margin is linked to the rating obtained by the GRESB agency

#### €1.2bn in sustainable credit lines

- > This loan is in addition to the sustainable loan that Colonial formalized in 2019 for €151m
- > Practically all of Colonial's banking financing is classified with a sustainable rating



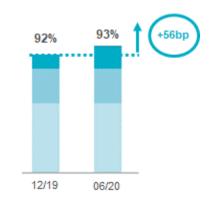






#### MAXIMUM ENERGY EFFICENY STANDARDS

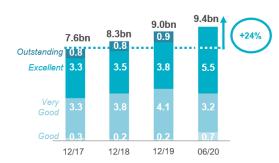
#### Portfolio with Leed/Breeam1 - value



#### Portfolio with Leed / Breeam<sup>1</sup> 2019




#### **Breeam Certificates - Value**



#### Leed Certificates - Value





Long term sustainable cash flow through prime positioning



### **RESILIENCE THROUGH PRIME POSITIONING**

- 1 A super Core CBD Portfolio
- 2 AAA Clients with strong solvency
- 3 Flagship Projects in the CBD
- 4 Excellence on ESG & Decarbonization
- 5 Ongoing Flight to quality

1 A Super Core CBD Portfolio

Colonial

> Colonial as largest office owner in the City Centre of Madrid, Barcelona and Paris

**MADRID** 

- > Strong market share in CBD
- > Prime positioning enhances resilience

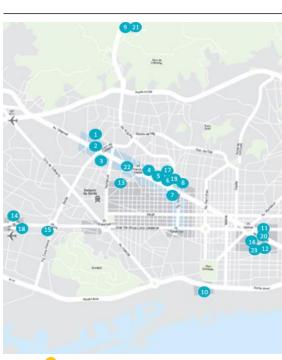
#### **BARCELONA**

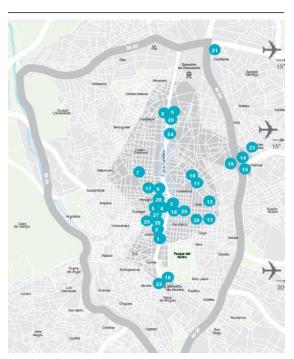
#### **PARIS**

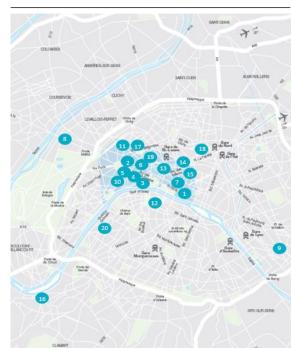
Colonial Portfolio - max rent signed

Colonial Portfolio - max rent signed

Colonial Portfolio - max rent signed





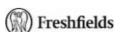




**ALLEN & OVERY** 





















A Super Core CBD Portfolio in Paris

Colonial

- > CBD portfolio focused on large assets with efficient floor plates
- > Diversified multitenant exposure
- > CBD exposure with maximum energy efficiency standards

#### **PORTFOLIO STRATEGY**

# Average floor size per city 82% portfolio with multitenant strategy Floor Size >1,000 sqm 85% 93%1 with max. energy efficiency standards Prime Location

# **EFFICIENT LARGE-SCALE PORTFOLIO**



Multi

**Tenant** 

82%

Lead /

**Breeam** 

93%















Office portfolio in operation with Leed & Breeam certificates

**CBD** 

76%

# **07** Defensive Prime Positioning



- 1 A Super Core CBD Portfolio with solid valuationn levels
  - > Prime Yields at very attractive spreads compared to reference rates
  - > Colonial portfolio at prudent valuation levels
  - > Prime product with defensive metrics

#### **VALUATION YIELDS (1)**



#### SPREAD VALUATION YIELDS (1)



#### CAPITAL VALUE - €/sq m

BARCELONA		MADRID		PARIS	PARIS	
Colonial <sup>(2)</sup>	5,545	Colonial <sup>(2)</sup>	6,671	Colonial <sup>(2)</sup>	17,856	
Market <sup>(3)</sup>	9,167	Market (3)	13,075	Market (3)	32,727	

<sup>(1)</sup> Market consultants in Spain report gross yields and in France they report net yields

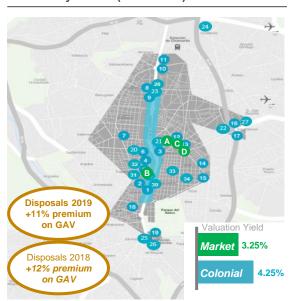
(2) Portfolio in operation (3) According to JLL

# **07** Defensive Prime Positioning



- 1 A Super Core CBD Portfolio with solid valuationn levels
- > Investor interest for Core CBD assets remains strong
- > No supply of CBD product in the investment market
- > Colonial's assets with prudent appraisal values

#### Madrid City Center (inside M30)

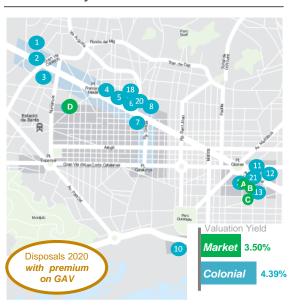


#### Latest investment transactions inside M30

	_	Price (2) Cap. Valu	
A	Axis (incl. Retail)	100	25.000
B	Fernando El Santo 20	42	11.058
Ö	Velázquez 34 (incl. retail) Príncipe de Vergara 108	120	15.926
Ŏ	Príncipe de Vergara 108	50	7.000
	Transaction - Average	212	11.474
(	Colonial Average (6/20 appra	isal)	6,671

(2) €m

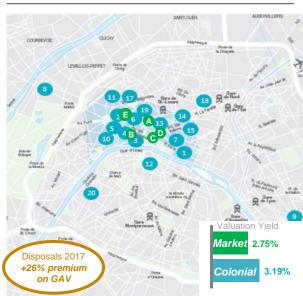
#### **Barcelona City Center**



Latest investment transactions in city center

Colonial Average (6/20 appr	raisal)	5,545
Transaction - Average	n.a.	n.a.
Berlin/Numancia	Confidential	n.a.
177 Almogavers	50	5.882
Sancho de Ávila 65	56	6.747
Sancho de Ávila (Project)	100	5.747
	Price Ca	ap. Value
	(2)	(


**Paris CBD** 



#### Latest investment transactions in Paris CBD

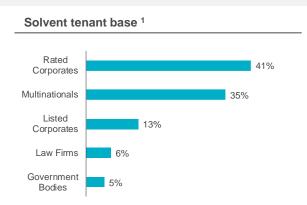
	_	Price (2) C	ap. Valປ <sub>ື</sub>
A	9 Bergere	604	16.872
B	7 Rue Blanche	75	20.183
G	6/12 St Honoré (incl. retail)	290	53.704
Ō	7 Teheran	200	28.571
<b>(</b>	7 Magdebourg	73	28.077
	Transaction - Average	1.242	22.782
	Colonial Average (6/20 appr	aisal)	17,856

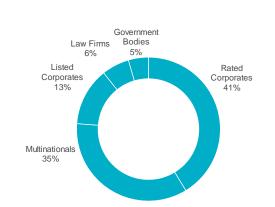
(1) Includes retail use



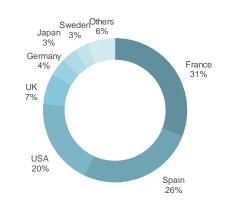
Colonial

- > Strong solvent tenant base with rated and listed companies along with other multinationals
- > Portfolio attracting international clients
- > Defensive client sector diversification

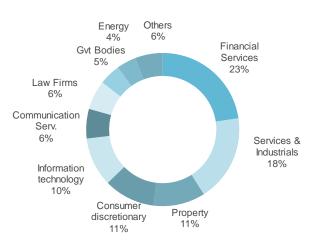








#### Diversified through defensive sectors <sup>1</sup>



























<sup>&</sup>lt;sup>1</sup> Based on TOP 150 clients representing 85% of annualized passing rents of 6/20

2 AAA Clients with strong solvency

Colonial

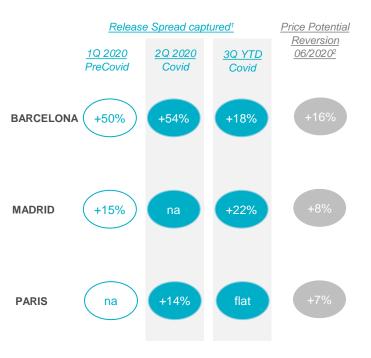
- > Reversion as solid cash flow "buffer"
- > Contract Portfolio under-rented
- > Ongoing delivery of high release spreads YTD

#### **REVERSION AS SOLID "BUFFER"**

#### **REVERSION IN PRIME PREMISES**

#### **ENHANCED THROUGH RENOVATION PROGRAM**

#### Strong delivery YTD



























<sup>1)</sup> New rents signed vs previous

<sup>2)</sup> Market rents vs current passing rents as of 06/20

3 A defensive project pipeline

Colonial

- > 74% of project pipeline concentrated in 4 big projects<sup>1</sup>
- > Adequate progress of pre-lettings
- > Super core locations in Paris and Madrid

# Development Pipeline - "Big 4"

### 74% of project pipeline concentrated in 4 big projects1

#### Marceau



Biome



Louvre-Saint-Honoré

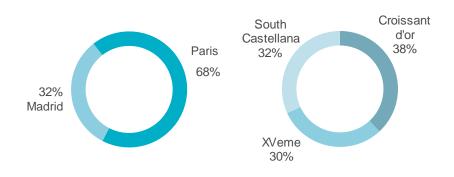


**Urban Campus Méndez Álvaro** 



#### Super core locations in Paris and Madrid

#### 3 big projects located in Paris and 1 in Madrid



- > Marceau: 86% of Pre-Letting with GS
- > Louvre: 100% of Pre-Letting with Foundation Cartier
- > Biome: Leasing plan to begin in 2Q21
- > Mendez Álvaro: Capex to begin beyond 2022



- 3 A defensive project pipeline Resilient project attracting Top tenants
- > Ongoing pre-letting momentum for CBD assets
- > Significant Pre-let level with AAA tenants
- > Top Product in unique locations

#### PRIME ASSET IN PRIME POSITION











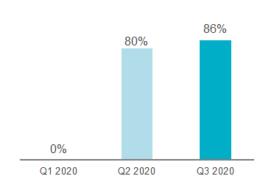
# Goldman Sachs Unique location, at 150 meter from Place de l'Étoile. Six-storey property features an interior courtyard and terraces offering outstanding views of the Arc de Triomphe. Best environmental standards with highest technical performances.

#### **RESILIENT PRODUCT ATTRACTING TOP TENANTS**

#### **Strong Letting Momentum with Top Tenants**

- > Q2-20: More than 6,000 pre-let with Goldman Sachs for its Paris HQ
  - 12 years lease with 9 years with mandatory compliance
  - Remarkable transaction with very satisfactory terms
- > Q3-20: Additional 1,200 sqm signed on the groundfloor
- > **Just one floor left** to get 100% pre-let

#### Pre-let Status - %



3 A defensive project pipeline

**Colonial** 

- > Significant Pre-let level with AAA tenants (34% of total pipeline)
- > Yield on cost confirmed and enhanced
- > Tactical management of calendar

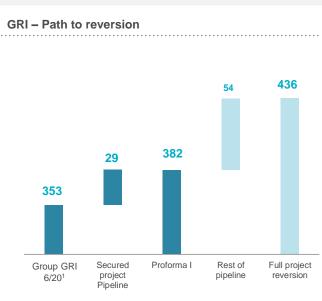
Pro	ject	Committee	d City	% Grou	Delivery	GLA (sqm)	Total <sup>1</sup> Cost €m	Yield on Cost
1	Castellana, 163	✓	Madrid CBD	100%	Delivere Pre-	% let 10,910	52	7.5%
2	Diagonal 525	✓	Barcelona CBD	100%	1H 21 Pre-	% let 5,710	39	5.1%
3	Miguel Angel 23		Madrid CBD	100%	2H 21	8,036	66	5.9%
4	83 Marceau	✓	Paris CBD	82%	2H 21 Pre-	let 9,600	151	5.5- 6.0%
5	Velazquez 88	✓	Madrid CBD	100%	2H 21	17,239	113	7.7%
6	Biome	✓	Paris City Center	82%	2H 22	24,500	283	5.0%
7	Plaza Europa 34		Barcelona	50%	2H 22	14,306	42	7.0%
8	Sagasta 27		Madrid CBD	100%	2H 22	4,481	23	7.0%
9	Mendez Alvaro Campus		Madrid CBD South	100%	2023	89,871	300	7.9%
10	Louvré SaintHonoré	✓	Paris CBD	82%	2023 100 Pre-	% let 6,000	208	7.7%
ТО	TAL OFFICE PIPELINE					200,653	1,277	6.7%

<sup>&</sup>lt;sup>1</sup> Total Cost Finished Product = Acquisition Cost/ Asset Value pre Project + future Capex









<sup>1</sup> Topped-up GRI as of 6/20 excluding logistis & Castellana 163

#### Yield On Cost - Project Pipeline

83 Marceau	5.2%	5.5-6%	<b>T</b>
<b>Total Pipeline</b>	6.6%	6.7%	1

4 Excellence on ESG & Decarbonization

Colonial

- > ESG at the Core of Colonial's Strategy
- > Strong Commitment to ESG & Decarbonization
- > More than €1.2bn of green financing

#### A STRONG STARTING POINT

- 1 Aligned with Paris Agreement
  - > 2050 Carbon Neutral
  - > (70%) Decrease in carbon emission since 2015<sup>1</sup>
- 2 Decarbonisation laboratory
  - > 1st wood office building in Spain
- 3 Leader in Energy Efficiency standards
  - > 93% of portfolio Leead/ Breeam certificates
- 4 €1.2bn of Green financing in 2020
- 5 High scorings in ESG benchmarks with positive momentum







#### 2020 ONWARDS POSITIVE MOMENTUM EXPECTED

> 4th year EPRA sBPR Gold Award in a row



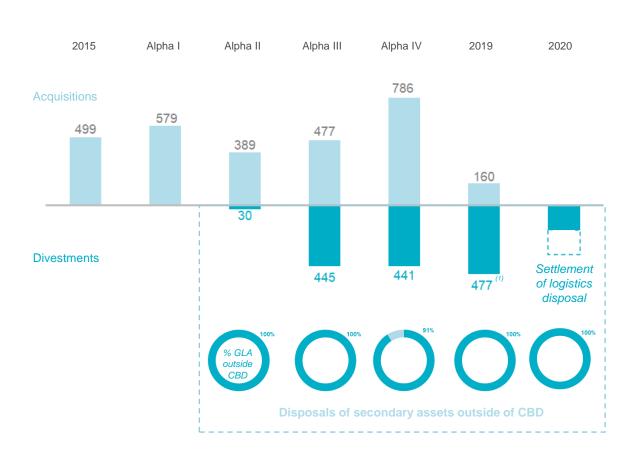
> Accelerating momentum on 2020 scorings expected






- 5 Flight to quality through active asset management
- > Ongoing flight to quality through disciplined capital allocation
- > Disposal of more than €240m of non-core assest in Q2 & Q3
- > Further asset rotation ongoing

#### INVESTMENTS & DIPOSALS SINCE 2015 - €m











#### STRONG FINANCIAL RESULTS

- > Gross Rental Income of €260m, +0.4% like-for-like
- > Net Rental Income +3% like-for-like
- > Net Rental Income Offices. +4% like for like
- > Recurring earnings of €112m, +8% YoY
- > Recurring EPS of €22.10cts. per share, +8% YoY

#### SOLID FUNDAMENTALS - RESILIENT PRIME POSITIONING

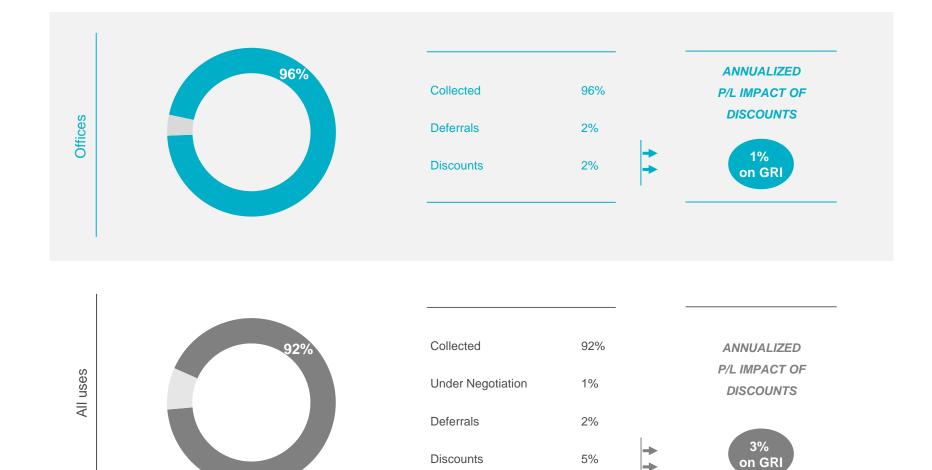
- > Office Collection Rates of 98% (100% in Paris)
- > Occupancy of 96% (97% in Madrid)
- > Letting activity ongoing with good terms
- > Positive Release Spreads and Rental Growth
- > Project Pipeline with 34% pre-lets

#### **CAPITAL ALLOCATION - FLIGHT TO QUALITY**

- > €2bn of new debt issuances (€1bn bonds) & Liability Management
- > Disposal of > €240m Non-Core assets in Q2 & Q3
- > Disposal prices confirming June 2020 appraisals
- > Estimate of further disposals of around €300m







# COVID 19 – Agreements & deferrals



- > Agreements almost finalized Spain with agreements on all files
- > Deferrals in exchange of longer-term maturities
- > Secured future GRI of €40m YTD through longer maturities



# MSCI European Property Investment Award



- > Colonial awarded for the 4<sup>th</sup> year in a row by MSCI as best performing portfolio in Spain
- > Colonial outperformed the Benchmark in 2019 and over last 3 and 5 years
- > Spanish index benchmark made of 51 portfolios and 490 assets worth €19Bn

#### MSCI European Property Investment Award - Best Performer Spanish market 2019

> Colonial has been awarded as Best Performing

#### specialist portfolio in the Spanish market in 2019

- > Colonial outperformed the Benchmark in 2019 and over last 3 and 5 years
- > Spanish index benchmark made of 51 portfolios and
   490 assets worth €19Bn



European Property Investment Awards WINNER 2020



European Property Investment Awards WINNER 2019



European Property Investment Awards WINNER 2018

MSCI 🌐

European Property Investment Awards WINNER 2017

# Colonial has been always among top performers

DISTRIBUTION OF PORTFOLIO ANNUAL RETURNS

#### ALL ASSETS - THE PAST YEAR VS 3,5 AND 10 YEARS AGO



PERCENTILE RANK

Source: MSCI





Office investment markets across Europe are starting to gain pace.

- > 3Q 2020 starting with high activity across all markets, specially in Paris
- > High volume transacted not only in CBD

PARIS	THE STATE OF THE S	7 rue Blanche (3Q 2020)	CBD Prime	€75m	3,716 sqm	<2.50% Yield
	PRADA	6/12 Faubourg Saint Honoré (3Q 2020)	CBD Prime	€290m	5,400 sqm	2.90% Yield
		Cityights Complex (3Q 2020)	Boulogne Billancourt	€500m	48,500 sqm	€10,300/sqm
		Shift building (3Q 2020)	Issy les Moulineaux	€600m	43,000 sqm	3.50% Yield
		Schroder REIT (3Q 2020)	Boulogne Billancourt	€104m	n.a. sqm	n.a
		7 Teheran (3Q 2020)	CBD Prime	€200m	7,000 sqm	2.90% Yield
		7 Magdebourg (3Q 2020)	CBD	€73m	2,600 sqm	2.75% Yield

# **Colonial**

Office investment markets across Europe are starting to gain pace.

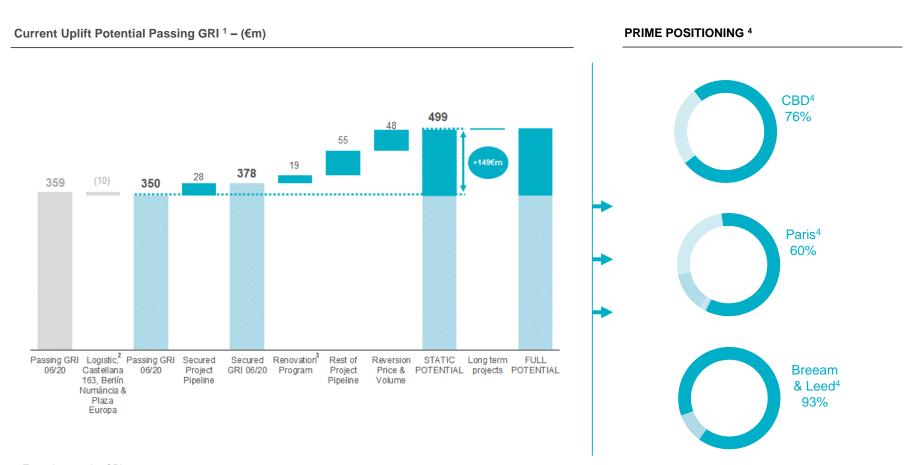
- > 3Q 2020 starting with high activity across all markets, specially in Paris
- > High volume transacted not only in CBD

MADRID		Alcala 544/546 - Project (3Q 2020)	Madrid Secondary	n.a.	30,000 sqm	Acquired by Amundi
		Velázquez 34 (incl. retail areas) (3Q 2020)	CBD Prime	€120m	7,535 sqm	€15,928/sqm
		Manoteras - Project (3Q 2020)	Madrid Secondary	€40m	12,000 sqm	€3,00/sqm
BARCELONA		177 Almogavers (3Q 2020)	22@	€50m	8,500 sqm	€5,880/sqm
	Colonial	Berlin/Numancia (3Q 2020)	Barcelona-BD	confidential	12,800 sqm	1.7x Value creation
	Colonial	Plaza Europa 40 (3Q 2020)	Plaza Europa	confidential	4,800 sqm	1.7x Value creation
		Cristobal de Moura (3Q 2020)	22@	na	30,770 sqm	Hines leading the Project

# Flight to quality through active asset management

Colonial

- > Solid intrinsic growth profile of CBD portfolio
- > Colonial well-positioned to capture reversion
- > Significant future value creation through CBD Project pipeline



<sup>1</sup> Topped-up passing GRI

<sup>2</sup> Logistics portfolio, Castellan 163, Berlin Numancia & Plaza Europa sell

<sup>3</sup> Renovation program & GLI under repositioning

<sup>4</sup> Breakdown based on GAV 6/20

# Colonial

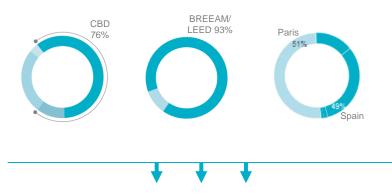
# A solid capital structure

- > An unparalleled high-quality collateral diversified in three cities
- > A solid financial structure with competitive financing costs
- > A strong credit profile

#### FIRST CLASS COLATERAL

More than €12bn of high quality assets

- 1. Strong CBD exposure with prime product
- 2. Highest sustainability standards
- 3. Adequate diversification



# Strong credit profile with solid investment grade rating

Rating Standard & Poor's

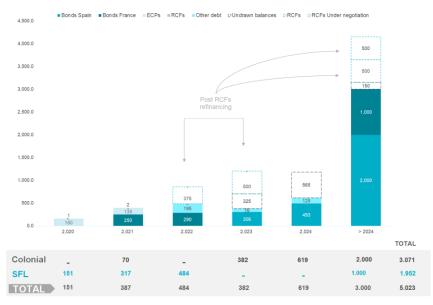
BBB+ Stable Outlook

Moody's

Rating Moody's Baa2 Stable Outlook

#### A SOLID FINANCIAL STRUCTURE

Capital Structure	31/12/2019	30/09/2020
Net Debt	€4,609m	€4,576m
Group LTV	36.1%	36.6%
Liquidity	€2,082m	€2,362m
Maturity Spain Maturity Group	5.6 years 4.9 years	4.8 years 4.7 years
Cost of Debt Group	1.63%	1.71%



# Creation of Hybrid products - Fix, Flexible & Additional Services

- > Delivery of two new hybrid office buildings within Colonial's portfolio during 1H
- > Enhancement of user experience through the combination of flexible product and new contents
- > Prime locations and customer centric contents allows for talent attraction

#### **NEW CENTERS IN Q120**

#### Castellana 163 - Madrid

- > Prime location in the CBD of Madrid
- > 3,600 sqm of flexible space within a Colonial building
- New Hybrid product: combination of traditional and flexible offices in the financial area of Madrid

# traditional flex





Flexibility Services Entrepreneurship

Training Community

#### Torre Marenostrum - Barcelona

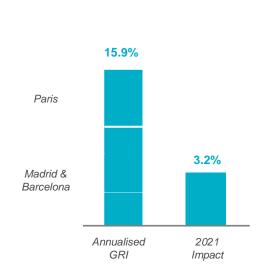
- > Prime location in the 22@ of Barcelona
- > 3,850 sqm of flexible space in front of the sea
- New Hybrid product in the Barceloneta, a highly sought after neighbourhood for international companies and digital start-ups





#### **2021 MATURITIES**

% on annualized Group GRI



#### Selected Main Files



Louvre-Saint-Honoré



Poeta Joan Maragall, 53



**EGEO** 



Sagasta, 31-33



Paseo Recoletos, 37-41



Sant Cugat



Édouard VII




Santa Engracia



Av. Diagonal, 609-615

# Colonial





www.inmocolonial.com

© Colonial