November 2017





By attending this presentation and receiving this document, you are agreeing to be bound by the following limitations. Any failure to comply with these restrictions may constitute a violation of applicable securities laws and/or may result in civil, administrative or criminal liabilities.

This document is strictly confidential and is being furnished to you solely for your information. It may not be reproduced, or redistributed to any other person, and it may not be published, in whole or in part, for any purpose.

The information contained in this presentation ("Presentation") has been prepared by Inmobiliaria Colonial, S.A. (the "Company") and has not been independently verified and will not be updated. No representation, warranty or undertaking, express or implied, is made as to, and no reliance should be placed on, the fairness, accuracy, completeness or correctness of the information or opinions contained herein and nothing in this Presentation is, or shall be relied upon as, a promise or representation. None of the Company nor any of its employees, officers, directors, advisers, representatives, agents or affiliates shall have any liability whatsoever (in negligence or otherwise, whether direct or indirect, in contract, tort or otherwise) for any loss howsoever arising from any use of this Presentation or its contents or otherwise arising in connection with this Presentation.

This Presentation is for information purposes only and is incomplete without reference to, and should be viewed solely in conjunction with, the oral briefing provided by the Company and the Company's publicly available information. The information and opinions in this presentation are provided as at the date hereof and subject to change without notice. It is not the intention to provide, and you may not rely on these materials as providing, a complete or comprehensive analysis of the Company's financial or trading position or prospects.

This Presentation does not constitute investment, legal, accounting, regulatory, taxation or other advice and does not take into account your investment objectives or legal, accounting, regulatory, taxation or financial situation or particular needs. You are solely responsible for forming your own opinions and conclusions on such matters and for making your own independent assessment of the Company. You are solely responsible for seeking independent professional advice in relation to the Company. No responsibility or liability is accepted by any person for any of the information or for any action taken by you or any of your officers, employees, agents or associates on the basis of such information.

This Presentation contains financial information regarding the businesses and assets of the Company. Such financial information may not have been audited, reviewed or verified by any independent accounting firm. The inclusion of such financial information in this Presentation or any related presentation should not be regarded as a representation or warranty by the Company, its affiliates, advisors or representatives or any other person as to the accuracy or completeness of such information's portrayal of the financial condition or results of operations by the Company and should not be relied upon when making an investment decision. Certain financial and statistical information in this document has been subject to rounding off adjustments. Accordingly, the sum of certain data may not conform to the expressed total.

Certain statements in this Presentation are forward-looking. By their nature, forward-looking statements involve a number of risks, uncertainties and assumptions which could cause actual results or events to differ materially from those expressed or implied by the forward-looking statements. These include, among other factors, changing economic, business or other market conditions, changing political conditions and the prospects for growth anticipated by the Company's management. These and other factors could adversely affect the outcome and financial effects of the plans and events described herein. Forward-looking statements contained in this Presentation and based upon past trends or activities should not be taken as a representation that such trends or activities will continue in the future. The Company does not undertake any obligation to update or revise any forward-looking statements, whether as a result of new information, future events or otherwise.

The market and industry data and forecasts included in this Presentation were obtained from internal surveys, estimates, experts and studies, where appropriate as well as external market research, publicly available information and industry publications. The Company, it affiliates, directors, officers, advisors and employees have not independently verified the accuracy of any such market and industry data and forecasts and make no representations or warranties in relation thereto. Such data and forecasts are included herein for information purposes only. Accordingly, undue reliance should not be placed on any of the industry or market data contained in this Presentation.

NEITHER THIS DOCUMENT NOR ANY OF THE INFORMATION CONTAINED HEREIN CONSTITUTES AN OFFER OF PURCHASE, SALE OR EXCHANGE, NOR A REQUEST FOR AN OFFER OF PURCHASE, SALE OR EXCHANGE OF SECURITIES, OR ANY ADVICE OR RECOMMENDATION WITH RESPECT TO SUCH SECURITIES.



- 01 Highlights
- 02 Market
- 03 Operational performance
- 04 Financial performance
- 05 Growth drivers
- 06 Conclusion

PRESENTING MANAGEMENT TEAM



Pere Viñolas
Chief Executive Officer



Carmina Ganyet
Corporate Managing Director



Carlos Krohmer
Chief Corporate Development Officer



Ongoing consolidation of solid growth

Superior risk adjusted return for shareholders



AN EXCELLENT SET OF RESULTS

- > Gross Rental Income, +4% like for like
- Net Rental Income, +4% like for like
- Recurring Net Income, +16%
- > FFO per share +4%
- > Net Profit of €454m, +€205m

STRONG OPERATIONAL PERFORMANCE

- > More than 110,000 sq m let with top tier clients
- Solid occupancy levels at 97%
- Double digit increase on signed rental prices
- Rental prices increase driven like for like GRI
- > Maximizing value through active asset allocation

FIRM DELIVERY ON FINANCIALS

- > Strong top & bottom line performance
- Active balance sheet management
- Confident outlook on growth
- > Superior risk adjusted return for shareholders

01 Highlights 3Q 2017

Ongoing consolidation of solid growth

Colonial

Excellent financial results with healthy growth

- > Strong EPRA Like for Like growth in rental income: +4% GRI and NRI
- > Significant increase of Recurring Earnings: +16%
- > FFO per share: +4%

Return - € per share	3Q 2017	YoY Var
FFO per share ¹²	0.160	+4%
EPS Recurring ¹	0.157	+2%
DPS	0.165^{3}	+10%
Profit & Loss - €m	3Q 2017	YoY Var
Gross Rental Income	€212m	+4% EPRA LFL ⁴
EBITDA Recurring	€169m	+4% EPRA LFL ⁴
FFO	€60m	+10%
Recurring Net Profit	€59m	+16%
Net Profit	€454m	+82%

Balance Sheet - €m	3Q 2017
GAV Group - 06/2017	€8,253m ⁷
Group LTV	33.5%
Maturity Group	4.5 years
Cost of Debt	2.03%

- 1) Recurring EPS & FFO per share based on average NOSH
- (2) Recurring FFO: Recurring Net Profit excluding amortisations and accrual of share remunerations
- (3) Dividend approved by 2017 AGM on 2016 full year results
- (4) EPRA like for like: Like for like variance base on EPRA BPR methodology
- 5) Portfolio in operation as of 6/2017
- (6) GAV breakdown as of June 2017
- (7) GAV as of June 2017 adjusted by the In&Out disposal & Arturo Soria investment at acquisition price

BUSINESS MIX – GAV GROUP⁶ Offices 94% Offices Axiare ■Retail Others **CBD** 75% ■ Prime CBD ■ CBD Axiare BD Others 90% BREEAM/ LEED⁵ Rating Standard & Poor's STANDARD &POOR'S **BBB Stable Outlook** Rating Moody's Moody's **Baa2 Stable Outlook**

01 Highlights 3Q 2017



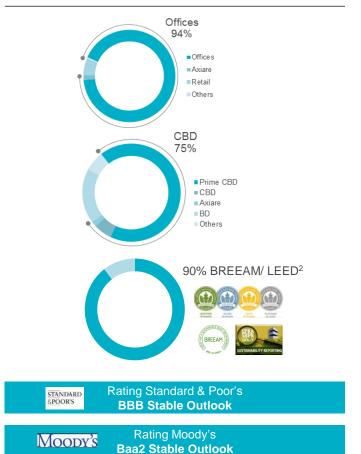
Ongoing consolidation of solid growth

Outstanding operating performance

- > EPRA Vacancy stabilized at low levels
- > Double digit rental price increases
- > Fundamentals remain strong in 3Q

OPERATIONAL PERFORMANCE	3Q 2017
# Transactions signed	76
Volume of sq m signed	110,050
EPRA Vacancy	3%
Release Spread ¹	+13%
Release Spread Barcelona	+19%
Release Spread Madrid	+10%
Capex on portfolio	€61m

BUSINESS MIX – GAV GROUP



⁽¹⁾ Rental prices signed vs previous rents

⁽²⁾ Portfolio in operation as of 6/2017



Scarcity in Prime

02 Market

Colonial

Macroeconomic context

Macro outlook remains solid

- > Eurozone with improving fundamentals
- > Spain with attractive growth profile
- > France with accelerating positive momentum post election

MARKET TRENDS

WORLD & EU

- ✓ World GDP improving +3.5% in 2017 & +3.7% in 2018
- ✓ Euro area: positive momentum with increased confidence
- ✓ Opportunity for reforms post French & German elections

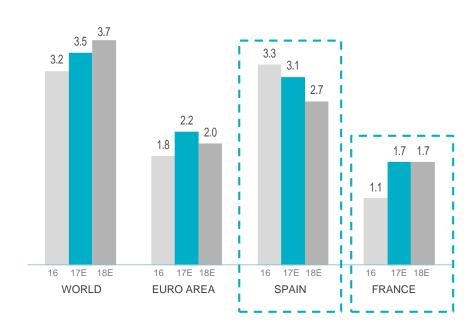
SPAIN

- ✓ Economy growing above EU average: +3.1% in 2017
- ✓ Improvement of private consumption and exports
- ✓ Progressive upwards revision of growth forecasts

FRANCE

- ✓ Analysts with upwards revision on GDP growth forecasts
- \checkmark GDP growth with positive momentum in the next two years
- ✓ Reform agenda as catalyst for further growth

GDP GROWTH



Source: October Monthly report "la Caixa"

Office Market



Micro outlook for Offices remains very positive

- > Barcelona with record performance in lettings
- > Madrid strong acceleration in YoY take-up
- > Prime Paris with very solid fundamentals

MARKET TRENDS



BARCELONA

- ✓ Cumulative take-up above 260.000 sqm: +18% yoy growth
- ✓ Internet and e-commerce companies pushing 22@market
- √ Vacancy of Grade A/B+ buildings in CBD below 2%



MADRID

- ✓ Cumulative take-up close to 350.000 sqm: +36% yoy growth
- √ Highest take-up levels since 2008
- ✓ Decrease of office stock due to change of use to residential



PARIS

- ✓ **Cumulative take-up above 1,760,000**, +2% year on year
- \checkmark South Paris reached high levels of dynamism thanks to the lack of availability in CBD
- ✓ Acceleration of number of large transactions: 50 transactions above 5,000 sqm
- \checkmark Consensus expecting ${\bf rental} \; {\bf growth} \; {\bf in} \; {\bf Paris} \; {\bf CBD}$ in the next quarters

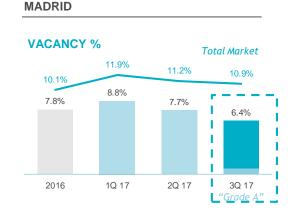
Rental Market

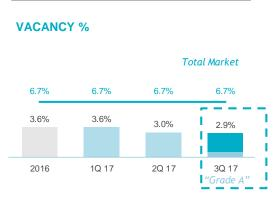


Increasing take-up faces scarcity of Grade A product in CBD

- > Vacancy in CBD far below total market ratio
- > Grade A product in CBD almost inexistent
- > Take up gaining substantial momentum

BARCELONA VACANCY % Total Market 9.0% 9.0% 7.8% 7.7% 6.0% 6.0% 5.7% 5.5% 1Q 17 3Q 17 2016 2Q 17 "Grade A"





TAKE UP – 3Q cumulative ('000 sqm)

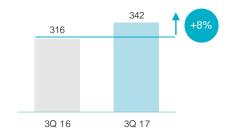


TAKE UP - 3Q cumulative



TAKE UP – 3Q cumulative

PARIS CBD



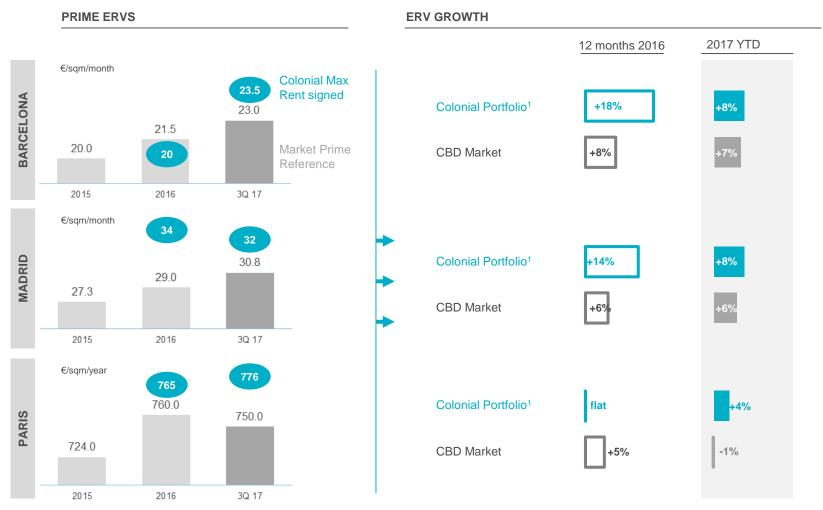
02 Market



Colonial – Unparalleled leadership rental price perfomance

Colonial as leading market indicator for rental price growth

- > Colonial portfolio setting the benchmark in prime rental levels
- > Colonial's growth outperforming the prime market



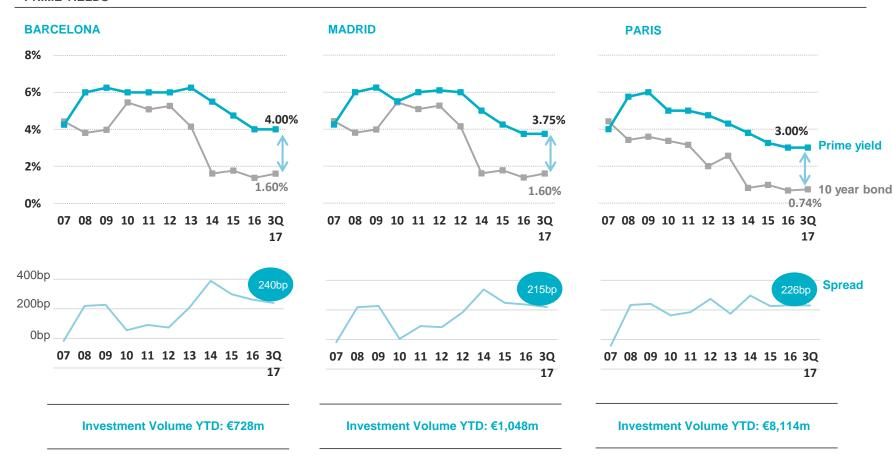
Investment Market

Colonial

Investment markets remain strong

- > Interest for prime remains very strong
- > Spread vs reference rates healthy
- > Rental growth main driver for future capital value growth

PRIME YIELDS (1)



⁽¹⁾ Market consultants in Spain report gross yields and in France they report net yields Source: JLL, CBRE & Bloomberg

14

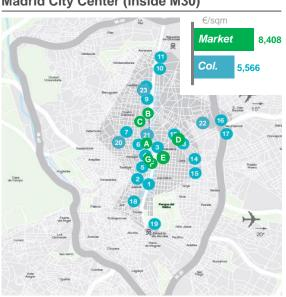
Colonial

Investment Market

Investor interest for prime product remains strong

- > Significant capital value increases in recent quarters
- > Colonial's assets with prudent appraisal values
- > Premiums on recent disposals highlight room for mark to market catch-up

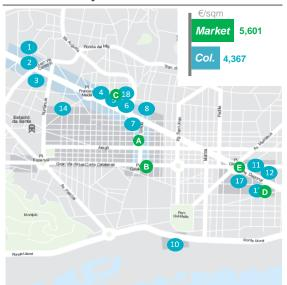
Madrid City Center (inside M30)



Latest investment transactions inside M30

	Colonial Average (06/17 appraisal)		5,566
	CBD Transactions - Average	269	8,408
G	Miguel Ángel, 23 ⁽¹⁾	53	6,675
ă	Fernando el Santo 20	20	6,839
	Alcalá 17	23	7,667
ŏ	Suero de Quiñones 42	38	8,209
Ö	Gran Vía 18	44	9,430
B	Paseo de Recoletos, 5	33	9,863
A	Plaza de Colón, 1 ⁽¹⁾	58	14,834
		Price (2) C	ap. Value

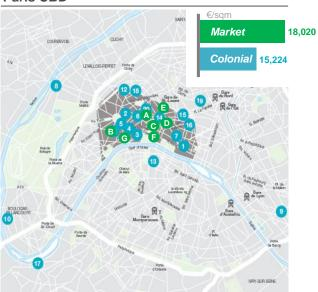
Barcelona City Center



Latest investment transactions in city center

Colonial Average (06/17 appraisal))	4,367
CBD Transactions - Average	254	5,601
Av. Diagonal, 211 - Torre Agbar (1)	142	3,775
Pallars 190	21	4,122
Travessera de Gracia, 47-49	41	4,620
Fontanella 6-8	20	6,030
Passeig de Gracia, 81 ⁽¹⁾	30	9,458
	Price Ca	ap. Value

Paris CBD




Latest investment transactions in Paris CBD

Colonial Average (06/17 appraisal)		15,224
CBD Transactions - Average		18,020
Rue Bayard	114	14,238
Av. De l'Opéra, 5	108	15,582
Rue de Londres,43-51	349	17,450
Boulevard Haussmann 6-8	462	18,865
Rue de la Boétie, 81-85	62	19,207
Rue Leroux, 4	32	19,482
Rue de la Baume, 20	128	21,317
	Price (2) C	ap. Value

(3) €/sqm

(3)




Offering the better site

Operational performance Letting activity with strong momentum



Prime positioning ensures strong letting performance

- > More than 110,000 sq m signed in 76 transactions
- > Incentives far below market average
- > Solid occupancy level across all segments



⁽¹⁾ Annualized figures of signed contracts

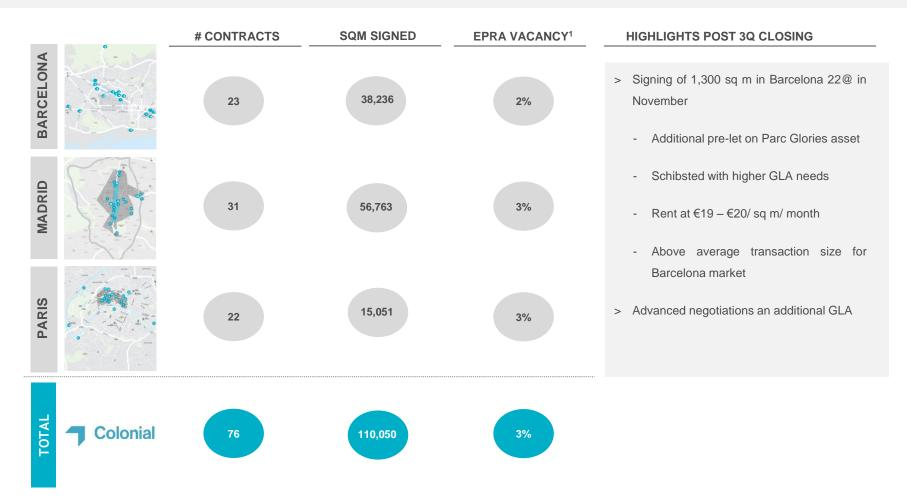
²⁾ Incentive ratio = economic rents/ facial rents -1

⁽³⁾ Financial vacancy calculated according to EPRA vacancy methodology



Prime positioning ensures strong letting performance

- > More than 110,000 sq m signed in 76 transactions
- > Incentives far below market average
- > Solid occupancy level across all segments



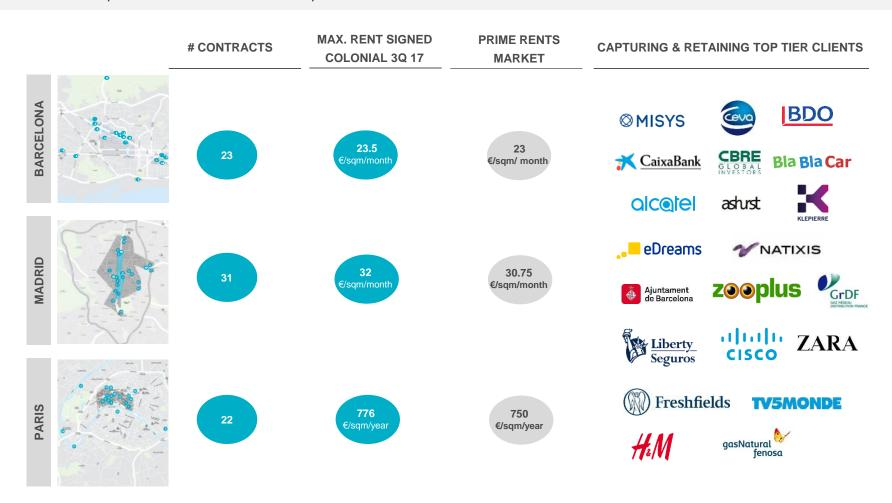
⁽¹⁾ Financial vacancy calculated according to EPRA vacancy methodology

Operational performance Letting activity with strong momentum



Prime positioning captures top tier clients paying maximum rents

- > High quality premises attract and retain top tier tenants
- > Colonial captures rental prices at the top of the market
- > Colonial portfolio as the reference for prime rents



03 Operational performance

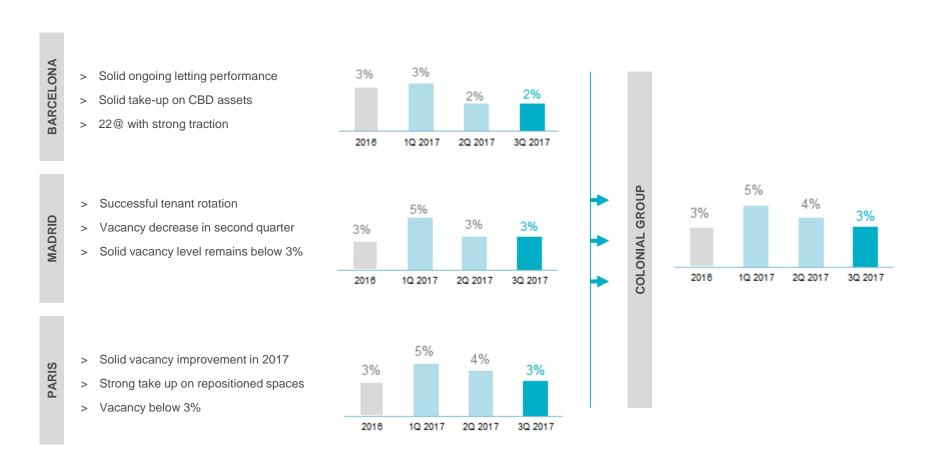


Outstanding Occupancy levels through prime positioning

Attractive tension between low vacancy and new available space

- > Release of fully repositioned floors in CBD
- > Optimization of tenant profile through rotation
- > Solid occupancy levels that guarantee negotiation power

EPRA VACANCY



03 Operational performance



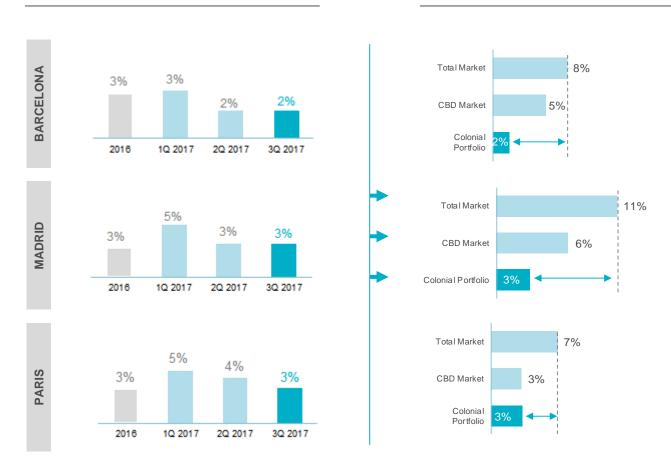
Outstanding Occupancy levels through prime positioning

Colonial portfolio outperforming the market on occupancy

- > Colonial with solid vacancy levels in every city
- > Colonial vacancy clearly beats market average
- > Levels around 3% provide a solid base to capture rental growth

EPRA VACANCY

VACANCY COLONIAL VS. MARKET



Operational performance Strong delivery on rental price increases



Colonial as leading market indicator for rental price recovery

- > Solid consolidation of rental price increases
- > Rents above 12/16 ERV in every city
- > Highly positive release spreads

SOLID INCREASE IN RENTAL PRICES



Solid performance on every contract negotiation

Barcelona & Madrid with successful transactions across the board

- > Capturing rental growth on ERV reference
- > Outstanding release spreads

José Abascal, 56 - Madrid



Illacuna - Barcelona






Av. Diagonal 609-615 - Barcelona



Repositioning in Castellana (Madrid)

Representative buildings with appealing design help companies to attract and retain talent

- > Designing spaces to combine functionality together with the last decorating trends
- > Colonial's assets are recognisable for its quality and design



Madrid CBD

GLA
5,998 sqm



32

€/sqm/

month

28.8



Representative buildings with appealing design help companies to attract and retain talent

- > Designing spaces to combine functionality together with the last decorating trends
- > Colonial's assets are recognisable for its quality and design

Cézanne St. Honoré





Washington Plaza





03 Operational performance



Strong commitment to highest standards in Corporate Social Responsibility

Strong commitment to highest standards in Corporate Social Responsibility

- > Maximum standards in Financial and Sustainability Reporting
- > Clear leadership in the sector
- > Sustainability and energy efficiency: a "must" for prime product

MAXIMUM STANDARDS IN REPORTING

HIGH COMMITMENT TO CORPORATE SOCIAL RESPONSIBILITY



Third year in a row



Second year in a row



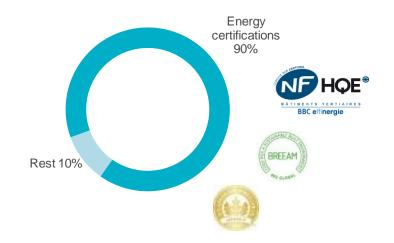
Only Spanish REIT with maximum rating in both categories








% BUILDINGS WITH ENERGY CERTIFICATION1





Superior risk adjusted returns

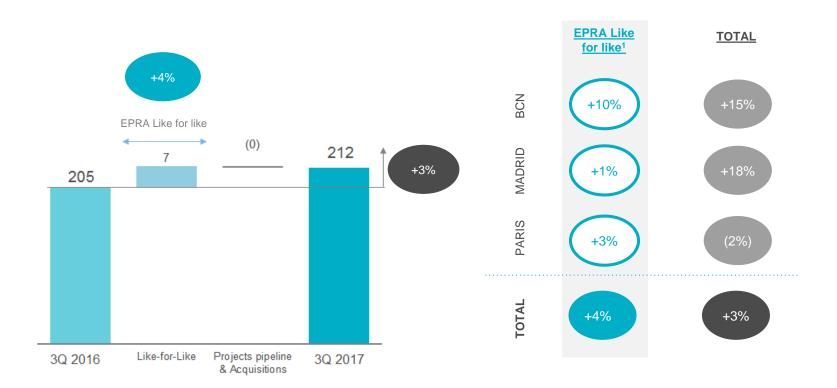
O4 Financial performanceStrong underlying rental growth

Colonial

GRI increase underpinned by solid like for like

- > Barcelona with strongest growth
- > Madrid temporary flat due to AlfonsoXII tenant rotation
- > Paris portfolio delivers like for like above market average

GROSS RENTAL INCOME - €M



⁽¹⁾ Like for Like calculated following EPRA BPR recommendations

⁽²⁾ Includes indemnities of tenant rotation



Strong underlying rental growth

Strong underlying growth in every market

- > More than half of like for like driven by rental price increases
- > Barcelona with outstanding price impact in like for like
- > Madrid with temporary impact from Alfonso XII tenant rotation

LIKE FOR LIKE VARIANCE¹ – GRI & NRI

Solid like for like growth in every market

- ✓ Barcelona outstanding with +10% like for like, especially driven rental price increases
- ✓ Madrid with temporary impact from tenant rotation in Alfonso XII, rest of portfolio with solid like for like
- ✓ Paris remains solid at +3% driven by
 Edouard VII, #Cloud & Washington Plaza



¹ Like for like variance calculation based on EPRA best practice methodology GRI= Gross Rental Income NRI= Net Rental Income

O4 Financial performanceStrong underlying rental growth



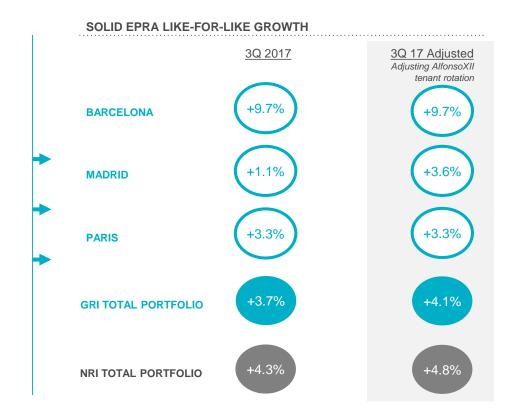
Strong underlying growth in every market

- > Close to +5% adjusted like for like increase in Net Rental Income
- > Madrid portfolio with +4% like for like (excluding the Alfonso XII tenant rotation)
- > France with solid +3% like for like growth

LIKE FOR LIKE VARIANCE¹ – GRI & NRI

Strong positioning in the market with top quality product

- ✓ Solid letting up of the portfolio at high end prices
- ✓ Capturing maximum rental price levels
 in the market



¹ Like for like variance calculation based on EPRA best practice methodology GRI= Gross Rental Income NRI= Net Rental Income

A solid capital structure

Colonial

A high quality collateral underpinned with a solid financial structure

- > An unparalleled high quality collateral diversified in three cities
- > A financial structure with solid LTV levels
- > A strong credit profile with competitive costs

A FIRST CLASS COLATERAL WITH... €9bn high quality assets well diversified 75% CBD 90% BREEAM/ LEED 19% 19% 19% 19% Paris

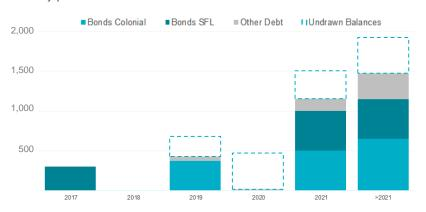


Available cash & undrawn balances		
Spain €821m		
France	€1,117m	
Total €1,938m		

... SOLID CAPITAL STRUCTURE



Maturity profile



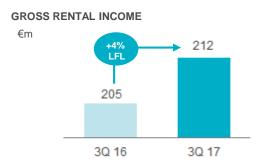


Colonial

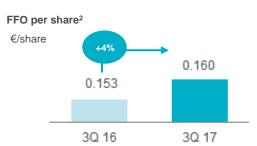
Significant increase in Group Net Profit through

- > Delivery of strong increase in Gross Rental Income
- > Solid asset value growth through active real estate management
- > Savings in financing costs & positive SOCIMI impact in taxes

STRONG TOP & BOTTOM LINE PERFORMANCE







PROFIT & LOSS ACCOUNT

Results analysis - €m	3Q 2017	3Q 2016	Var.
Gross Rents	212	205	3%
Net operating expenses ⁽¹⁾	(15)	(13)	
Overheads	(28)	(26)	
Recurring EBITDA	169	166	
Recurring financial result	(58)	(60)	
Income tax expense & others - recurring	(8)	(9)	
Minority interests - recurring	(44)	(46)	
Recurring Earnings	59	51	16%
Asset revaluation	523	354	48%
Non-recurring financial result & MTM	(1)	(3)	
Income tax & others - non-recurring	39	(12)	
Minority interests - non-recurring	(166)	(141)	
Profit attributable to the Group	454	249	82%
(1) Includes other income			

⁽¹⁾ Includes other income

Active Balance Sheet Management

Colonial

New Buy back Program

- > Execution on track
- > Average acquisition price of €7.87/share
- > Potential currency to structure investments

SHARE BUY BACK PROGRAM

1. Objective of the program:


- > Corporate purposes e.g. treasury stock as currency for potential asset acquisitions
- Other uses of corporate interest approved by the Board of Directors
- 2. Maximum Amount and shares assigned to the program:
 - > Maximum amount: €100m / 12mm of shares
 - > Stake: 3.0%
- 3. Timing: 6 months

RESULT YTD

As of 8 November 2017 the current execution of the buy back program is as follows:

- > 2.1 millions of shares acquired (17% of total program)
- > €16.3m invested
- > Average acquisition price of €7.87/share representing a 3% discount on last reported NAV (June 2017)

The current stake-of treasury shares of Colonial amounts to 14.4 millions of shares (3.7% of share capital)



Value creation through real estate transformation

Colonial

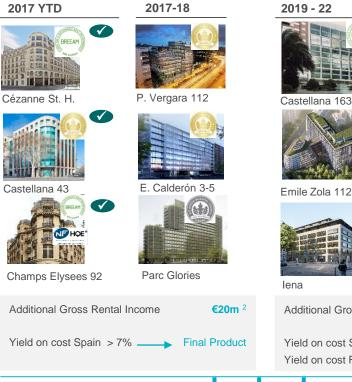
Project pipeline and value-add programme

A very attractive Project pipeline

- Significant amount of additional rental income for the coming years
- > Additional value creation through created yield compression
- > Top product at optional market timing

PROJECTS AND REFURBISHMENTS

Total Capex program €m	139,072 €295m ⁴
Other Areas	4,035
Parc Central 22@	14,737
Cezanne Saint Honoré	1,787
92 Champs Elysées	3,381
Castellana, 163	10,910
lena	7,505
112 – 122 Avenue Emile Zola	20,340
Plaza Europa, 34	14,306
Louvre Saint Honoré	16,000
Parc Glòries	24,551
Príncipe de Vergara, 112	11,368
Discovery Building	10,152
	GLA ¹









Louvre Saint Honoré

Emile Zola 112-122

iena	
Additional Gross Rental Income	€32m ³
	Final Product Final Product
+	

Created rental uplift & created yield compression

Prime product to capture market recovery

⁽¹⁾ GLA above ground

⁽²⁾ Figures as of 06/17 considering only marginal rental increases to passing rents on partial surface repositioning (Washington Plaza & Cézanne SH)

⁽³⁾ Figures as of 06/17 excluding development of Parc Central, marginal rental increases to passing rents on partial surface repositioning of Castellana 163. Not including impact of léna project (currently in initial study phase)

⁽⁴⁾ Excluding Parc Central development and Iéna (Iéna currently in operation and project in initial study phase)

Creation of unique landmarks through projects - Madrid

Discovery Building - Madrid



Príncipe de Vergara - Madrid



Castellana 163 - Madrid



- ✓ Fully delivered 8/11
- ✓ Only premise to accommodate a 10,000

HQ demand in CBD

- ✓ Highly sought after design due to its high number of terraces
- ✓ Structural works completed
- Negotiation with several demands underway

- √ Brand new façade design approved
- ✓ Tenant rotation process on track
- ✓ Full refurbishment of vacant floors and common areas

Creation of unique landmarks through projects - Barcelona

Parc Glories - Barcelona



- ✓ More than 9,000 sq m pre let as of September 17 (38%)
- ✓ Schibsted increasing an additional 1,300 of GLA with same conditions – highest ERV in this market
- ✓ Strong interest for additional 40% tranche with a multinational company from the IT sector

Plaza Europa 34 - Barcelona



- ✓ Creation of unparalleled reference in the Barcelona Plaza Europa market
- ✓ Executive project ("Proyecto Ejecutivo") close to completion
- \checkmark Raising interest for demands in excess of 10,000 sq m



Project pipeline and value-add programme

Creation of unique landmarks through projects - Paris

Emile Zola



Louvre Saint Honoré



lena



- ✓ Creation of a unique business campus in the city centre of Paris
- ✓ Potential additional GLA to be obtained (10% - 15%)
- ✓ Current tenant to leave before year end and immediate begin of works

- √ Permits & licenses obtained
- ✓ Creation of more than 16.000 sqm of "ultra" prime retail" in front of the Louvre
- ✓ Refurbishment to start in 2019

- ✓ Refurbishment project in the heart of Paris CBD, next to "l'Arc de Triomphe"
- ✓ Project designed by the famous French architect Dominique Perrault to create an iconic building
- ✓ Ambitious refurbishment program starting next year

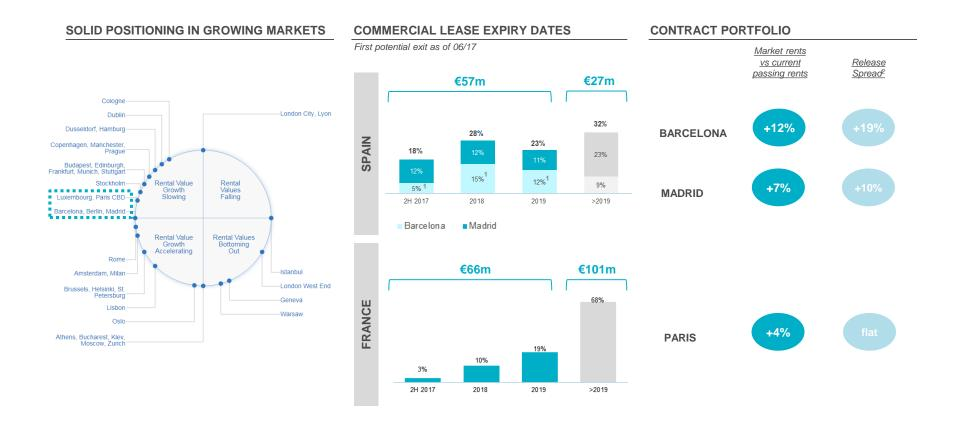
05 Growth drivers



Capturing reversion of current portfolio on track

Colonial well positioned to capture rental growth

- > Portfolio with prime exposure to attractive growth markets
- > Attractive rent roll profile with solid momentum on leasing
- > Double digit release spreads capturing reversion from under-rented contract portfolio



Source: JLL Q2 2017 data

¹⁾ As of 9/17: 2017 2%, 2018 15%, 2019 12%

²⁾ New rent vs previous 3Q 2017

Colonial

Acquisitions & Disposals

Smart capital allocation as a principle


- > Capturing optimal point in specific asset life cycle
- > Asset rotation as source of value creation
- > Redeploying capital on value add projects

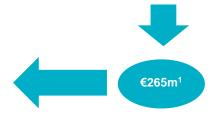
SMART CAPITAL ROTATION

In & Out



Value creation through disposal of a mature asset





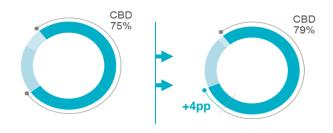
Reinvestment in value add project in city center

REAL ESTATE VALUE CREATION

Capital recycling from "Core" to "Value Add"



Capital recycling from "Secondary" to "City Center"

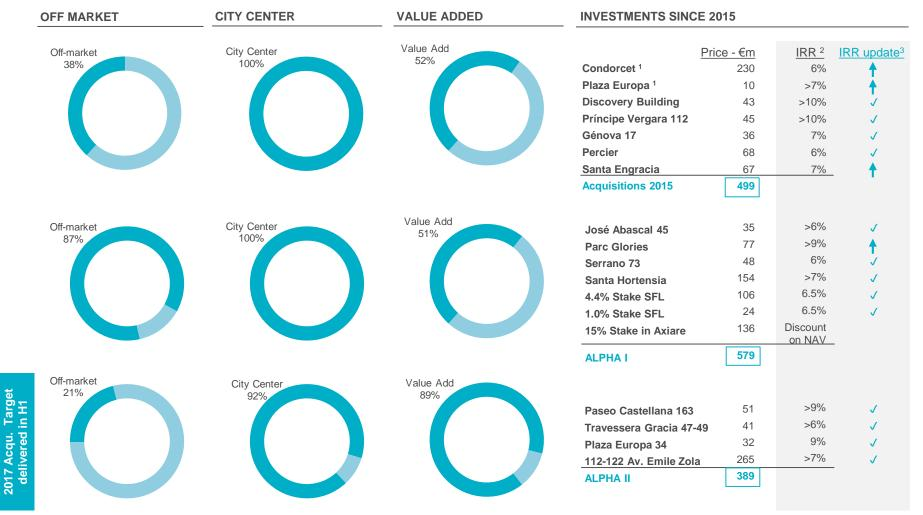


Emile Zola



Acquisition programme on track

- > Sourcing prime sites with unique market positioning
- > Unlocking value through real estate transformation
- > Additional pipeline under analysis



⁽¹⁾ Investments materialized in November and December 2014 respectively

^{(2) 10} year ungeared asset IRR

⁽³⁾ Without including yield compression since initial underwriting





DELIVERY IN OPERATIONS WITH SOLID RENTAL PRICE INCREASES

- > Strong letting momentum capturing top tier clients
- > Solid occupancy levels at 97%
- > Double digit increase on signed rental prices
- > Ongoing execution of value added initiatives

STRONG FINANCIALS

- > Solid like-for-like growth in rental income driven by price increases
- > Healthy growth profile underpinned by high quality asset base
- > Additional value creation through asset rotation
- > Active balance sheet management optimizing capital structure
- > Strong top & bottom line performance

CONFIDENT OUTLOOK

- > CBD markets and Colonial portfolio with solid growth perspectives
- > Colonial best positioned to capture rental cycle
- > Significant value creation through attractive project pipeline
- > Acquisition plan well ahead of target with high confidence on further delivery
- > Strategy with superior risk adjusted returns



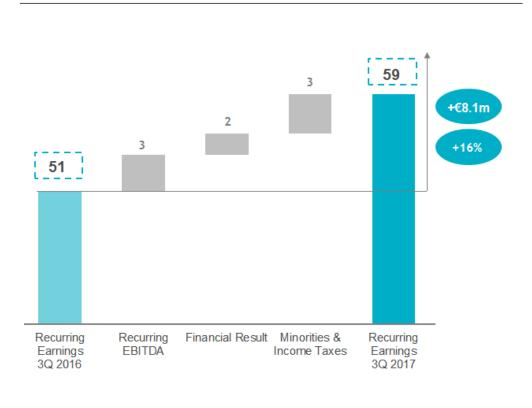


Positive momentum in earnings

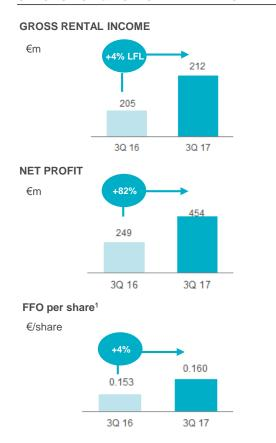
High double digit profit increase based on high quality growth drivers

- 1. Solid GRI increase
- 2. Optimized financing through active liability management
- 3. Increase in SFL stake from 53.1% to 58.6% (Alpha I)

PROFIT & LOSS ACCOUNT



STRONG TOP & BOTTOM LINE PERFORMANCE



¹ Recurring net result excluding amortizations and accrual of the incentive plan

Colonial

A solid capital structure

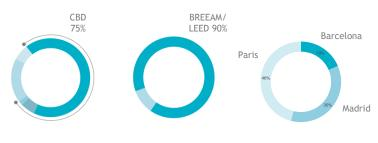
A high quality collateral underpinned with a solid financial structure

- > An unparalleled high quality collateral diversified in three cities
- > A solid finance structure with competitive financing costs
- > A strong credit profile

A FIRST CLASS COLATERAL

More than €8bn of high quality assets

- 1. Strong CBD exposure with prime product
- 2. Highest sustainability standards
- 3. Adequate diversification

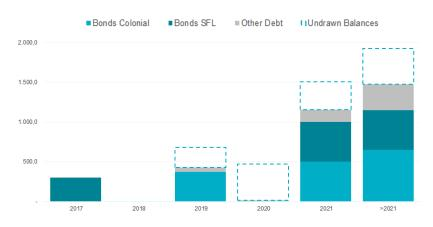


Strong credit profile with solid investment grade rating

STANDARD &POOR'S	Rating Standard & Poor's BBB Stable Outlook	
Moody's	Rating Moody's Baa2 Stable Outlook	

A SOLID FINANCIAL STRUCTURE

Capital Structure	31/12/2016	30/09/2017
Cost of Debt Spain	1.96%	2.02%
Cost of Debt Group	1.96%	2.03%
Maturity Spain	6.0 years	5.4 years
Maturity Group	5.0 years	4.5 years
Cash	€105m	€428m
Undrawn balances	€768m	€1,510m
Group LTV	41.4%	33.5%
% Debt fixed or hedged	82%	94%





Total Shareholder Return since June 2014

Total Shareholder Return - Colonial (since june 2014)

Date	€/share			Return per sha	are	
	NAV	Dividend	NAV+ Div.	NAV Growth	Dividend	Total Return
06-14	4.49	0	4.49	-	-	-
12-14	4.77	0	4.77	6%	-	6%
12-15	6.16	0	6.16	29%	-	29%
12-16	7.25	0.150	7.40	18%	2%	20%
06-17	8.07	0.165	8.24	11%	2%	14%

Return since 6/14 (NAV per share growth + dividends) 87%
--

Colonial





www.inmocolonial.com

© Colonial

Colonial



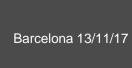
Tender Offer on Axiare















By accepting this presentation and/or by attending this presentation, you will be taken to have represented, warranted and undertaken that you have read and agree to comply with the contents of this disclaimer. The information contained in this presentation ("Presentation") has been prepared by **Inmobiliaria Colonial, Socimi, S.A.** (the "Company") and has not been independently verified and will not be updated. No representation, warranty or undertaking, express or implied, is made as to, and no reliance should be placed on, the fairness, accuracy, completeness or correctness of the information or opinions contained herein and nothing in this Presentation is, or shall be relied upon as, a promise or representation. None of the Company nor any of its employees, officers, directors, advisers, representatives, agents or affiliates shall have any liability whatsoever (in negligence or otherwise, whether direct or indirect, in contract, tort or otherwise) for any loss howsoever arising from any use of this Presentation or its contents or otherwise arising in connection with this Presentation.

This Presentation is for information purposes only and is incomplete without reference to, and should be viewed solely in conjunction with, the Company's publicly available information and, if applicable, the oral briefing provided by the Company. The information and opinions in this presentation are provided as at the date hereof and subject to change without notice. It is not the intention to provide, and you may not rely on these materials as providing, a complete or comprehensive analysis of the Company's financial or trading position or prospects.

This Presentation does not constitute investment, legal, accounting, regulatory, taxation or other advice and does not take into account your investment objectives or legal, accounting, regulatory, taxation or financial situation or particular needs. You are solely responsible for forming your own opinions and conclusions on such matters and for making your own independent assessment of the Company. You are solely responsible for seeking independent professional advice in relation to the Company. No responsibility or liability is accepted by any person for any of the information or for any action taken by you or any of your officers, employees, agents or associates on the basis of such information.

This Presentation could contain financial information regarding the businesses and assets of the Company. Such financial information may not have been audited, reviewed or verified by any independent accounting firm. The inclusion of such financial information in this Presentation or any related presentation should not be regarded as a representation or warranty by the Company, its affiliates, advisors or representatives or any other person as to the accuracy or completeness of such information's portrayal of the financial condition or results of operations by the Company and should not be relied upon when making an investment decision. Certain financial and statistical information in this document has been subject to rounding off adjustments. Accordingly, the sum of certain data may not conform to the expressed total.

Certain statements in this Presentation may be forward-looking. By their nature, forward-looking statements involve a number of risks, uncertainties and assumptions which could cause actual results or events to differ materially from those expressed or implied by the forward-looking statements. These include, among other factors, changing economic, business or other market conditions, changing political conditions and the prospects for growth anticipated by the Company's management. These and other factors could adversely affect the outcome and financial effects of the plans and events described herein. Any forward-looking statements contained in this Presentation and based upon past trends or activities should not be taken as a representation that such trends or activities will continue in the future. The Company does not undertake any obligation to update or revise any forward-looking statements, whether as a result of new information, future events or otherwise.

The market and industry data and forecasts that may be included in this Presentation were obtained from internal surveys, estimates, experts and studies, where appropriate as well as external market research, publicly available information and industry publications. The Company, it affiliates, directors, officers, advisors and employees have not independently verified the accuracy of any such market and industry data and forecasts and make no representations or warranties in relation thereto. Such data and forecasts are included herein for information purposes only. Accordingly, undue reliance should not be placed on any of the industry or market data contained in this Presentation.

The distribution of this Presentation in other jurisdictions may be restricted by law and persons into whose possession this presentation comes should inform themselves about and observe any such restrictions.

NEITHER THIS DOCUMENT NOR ANY OF THE INFORMATION CONTAINED HEREIN CONSTITUTES AN OFFER OF PURCHASE, SALE OR EXCHANGE, NOR A REQUEST FOR AN OFFER OF PURCHASE, SALE OR EXCHANGE OF SECURITIES, OR ANY ADVICE OR RECOMMENDATION WITH RESPECT TO SUCH SECURITIES.



THIS DOCUMENT IS FOR INFORMATION PURPOSES ONLY. IT DOES NOT CONSTITUTE A REGISTRATION DOCUMENT OR AN INFORMATION PROSPECTUS, AND MUST NOT BE TREATED AS AN OFFER OF ANY KIND. THIS DOCUMENT MAY NOT BE DISSEMINATED, PUBLISHED OR DISTRIBUTED DIRECTLY OR INDIRECTLY IN THE UNITED STATES OF AMERICA, CANADA, AUSTRALIA, JAPAN, SOUTH AFRICA OR IN ANY OTHER JURISDICTION WHERE THE DISTRIBUTION OF SAME IS ILLEGAL.

This document may not be distributed or published either directly or indirectly, totally or partially, in the United States of America ("USA") or in any other jurisdiction in which it could constitute an infringement of legislation applicable to said jurisdiction.

The information set out in this document does not constitute an offer of sale or an offer of purchase of securities in the USA. The shares or other securities of Inmobiliaria Colonial, SOCIMI, S.A. referred to in this document have not been and shall not be registered under the USA's 1933 Securities Act, as amended, and may not be offered or sold in the USA unless they have previously been registered in accordance with said legislation or are covered by an exemption applicable to this obligation of registration. There is no intention to register a portion of the bid in the USA, or to make a public offer of securities in the USA. No monies, securities or any other kind of consideration are being requested by means of this information, and should any monies, securities or any other kind of consideration be sent in response to this information, they shall not be accepted.

The issue, exercise or sale of securities in the bid are subject to legal and regulatory restrictions in certain jurisdictions. Inmobiliaria Colonial, SOCIMI, S.A. undertakes no liability in the event of an infringement by a party of such restrictions.

This information does not constitute an offer of sale, or a request for an offer of purchase or acquisition of any shares, rights or other securities of Inmobiliaria Colonial, SOCIMI, S.A., and no sales may be made in any jurisdiction in which such offers, requests or sales could constitute an infringement of legislation applicable to said jurisdiction.

The effectiveness of the bid is in any case subject to mandatory authorisation by the Spanish Securities and Exchange Commission (Comisión Nacional del Mercado de Valores). The detailed terms and characteristics of the bid shall be set out in the explanatory prospectus, which shall be published in the terms stipulated in the regulations applicable when the aforesaid authorisation has been obtained.



PRESENTING MANAGEMENT TEAM




Pere Viñolas Chief Executive Officer



Carmina Ganyet
Corporate Managing Director



Carlos Krohmer
Chief Corporate Development Officer



- 01 Executive summary
- O2 A strong office platform at optimal market timing
- 03 An attractive transaction
- 04 A solid transaction structure
- 05 Conclusions
- 06 Appendix



01 Executive Summary

The transaction



Colonial has acquired a stake of c.13% in Axiare

- > Sellers: several shareholders of Axiare including shareholder number 2
- > Price: 18.25¹ 18.50 €/share (13% premium on share price pre announcement)
- > As a result, Colonial owns a 29%² stake in the capital of Axiare

The Board of Directors of Colonial has approved launching a voluntary tender offer for the remaining 71% share capital

- > Price: 18.50 €/share (13% premium on share price pre announcement)
- > Condition subject to 50% + 1 ownership (including the 29% stake owned pre tender offer)

Fully funded transaction with low execution risk

- > Transaction fully financed trough a combination of equity, bonds and disposal of non-core assets
 - Equity for €450m which includes a €250m firm interest from core shareholders at a minimum price of 7.89 €/share (1 month VWAP)
 - Bond financing of €800m to be reduced through disposal of non-core assets of c.€300m
- > Credit profile remains strong with solid LTV

¹ Including price equalization

² Including 15.5% of Axiare owned by Colonial pre transaction

01 Executive Summary Transaction Rationale

Transaction Rationale

- 1. Consolidation of leadership in CBD offices in Spain and Europe
- 2. Unique consolidation transaction with focus on Spain
- 3. Enhancement of Madrid exposure at optimal market timing
- 4. Consistent transaction with Colonial Strategy and Business Plan reinforcing the pipeline of growth opportunities
- 5. Perfect match to Colonial's value creation track record
- 6. Significant operating and financial synergies to be crystalized
- 7. Accretive transaction in terms of NAV and FFO



Consolidation of leadership in CBD offices in Spain and Europe

KPI	Colonial pre-deal	Axiare	Colonial post-deal
Total GLA above ground (sqm)	852,019 ¹	295,889 ⁶	1,147,908 ⁶
Project pipeline (sqm)	139,072 ¹	58,410 ⁶	197,482 ⁶
GAV (€m) – 6/17	8,253 ²	1,710	9,794
Topped-Up GRI (€m)	285 ³	65	350
Potential Topped-Up GRI (€m)	369 ³	102	470
EPRA Vacancy – Office Portfolio 6/17	3.9%	14.3%	5.6%
FFO 6/17 annualized (€m)	74	27	101
LTV	33%4	29%	~ 40%5
Rating	BBB/Baa2	No rating	BBB/Baa2

¹ Colonial GLA as of 9/2017


² Colonial based on 6/17 appraisal adjusted by IN/OUT disposal and acquisition of Arturo Soria (includes value of 15.5% Axiare stake)

³ Colonial data based on 6/17 data adjusted by IN/OUT disposal and acquisition of Arturo Soria

⁴LTV as of 9/17 based on 6/17 appraisal values

⁵ Pro-forma LTV considering €450m of equity and asset disposals, without considering potential value growth on year end appraisals

⁶ For Axiare only including office GLA above ground



A strong office footprint in Spain with high quality assets

O2 A strong office platform at optimal market timing A complementary Grade A portfolio

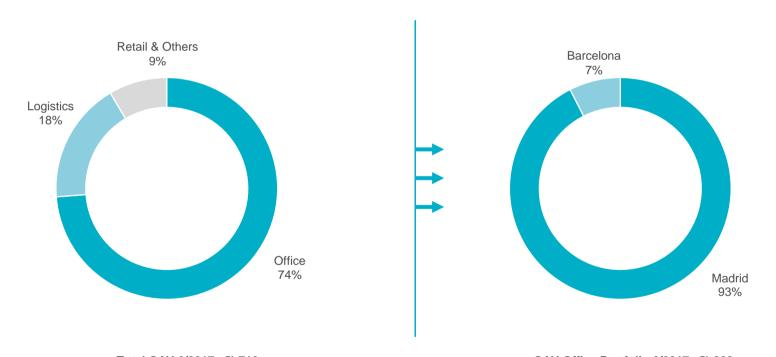


A complementary portfolio with focus on offices in Madrid

- > More than €1.2bn of offices with focus on Madrid
- > High quality Grade A assets
- > Highly liquid logistic and retail assets

AXIARE'S PORTFOLIO BREAKDOWN

AXIARE'S OFFICE ASSETS BREAKDOWN



Total GAV 6/2017: €1,710m

GAV Office Portfolio 6/2017: €1,262m

02 A strong office platform at optimal market timing

A complementary Grade A portfolio

A complementary portfolio with focus on offices in Madrid

- > High quality assets in prime locations
- > Repositioning activity leaves room for further value creation
- > Top Tier tenants

SELECTED ASSETS

Sagasta 33





Miguel Angel



Manuel De Falla



Almagro



Sagasta 27



Velazquez



Fernando El Santo



Diagonal



SELECTED TENANTS



ALANTRA

Colonial











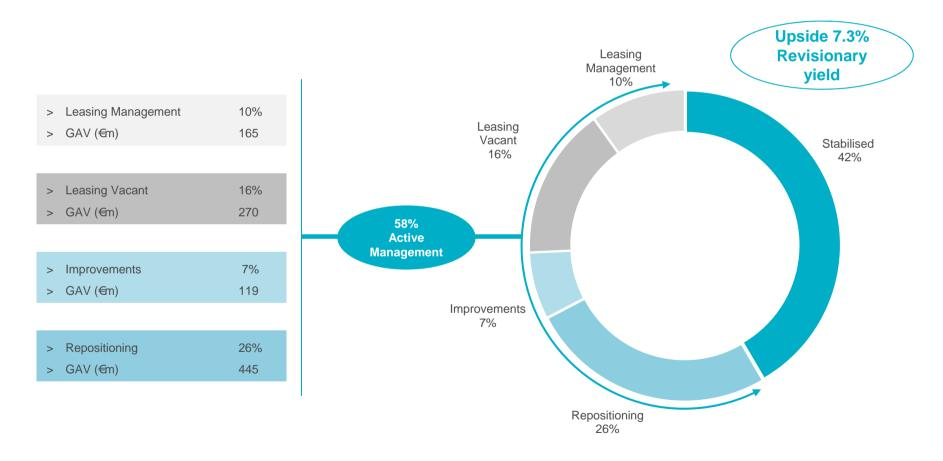


O2 A strong office platform at optimal market timing Strong value creation through asset management

Colonial

58% of the portfolio with additional value creation to be captured

- > €564m of assets selected to be repositioned and improved to create additional value
- > Revaluation of the assets still to be captured by managing leases and letting-up vacant spaces
- > Passing GRI of €65m providing a very attractive yield on cost

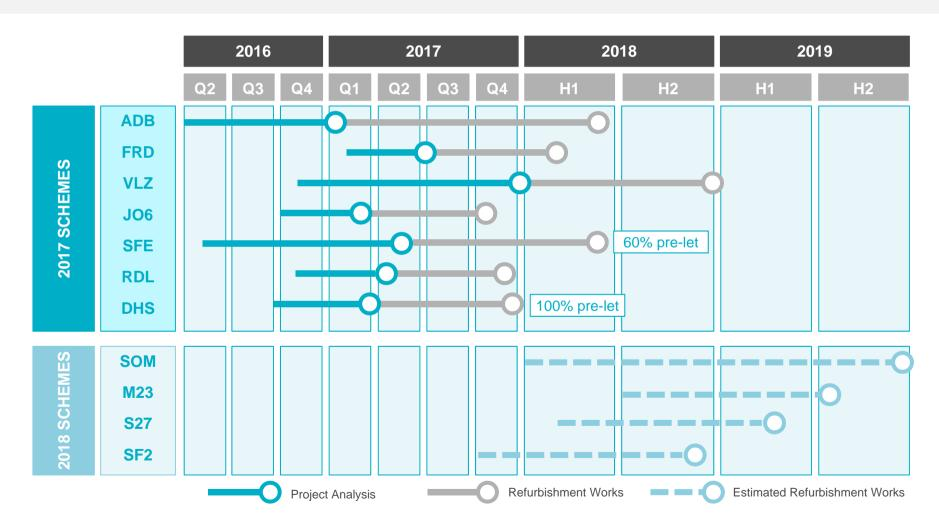


O2 A strong office platform at optimal market timing Producing Grade A offices in solid markets

Colonial

Solid redevelopment pipeline to be released in 18-24 months

- > Repositioning asset allows further growth both in value and GRI
- > Grade A assets are a key driver to attract top tier tenants

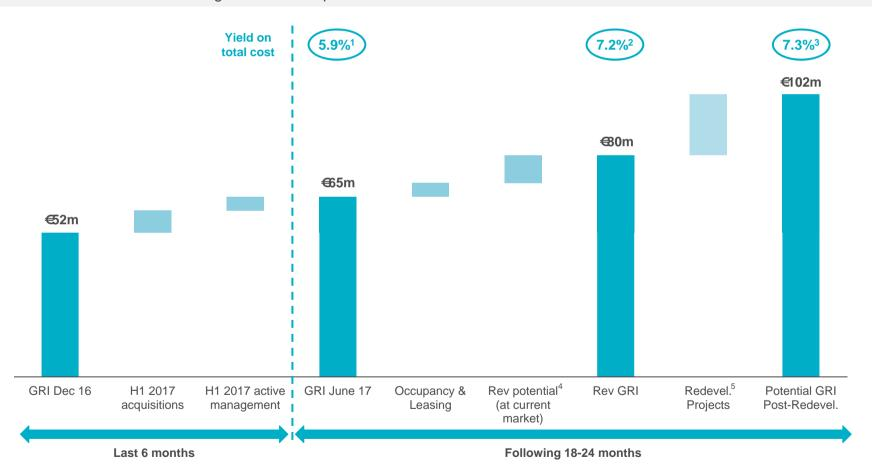


O2 A strong office platform at optimal market timing Significant growth potential in GRI

Colonial

Portfolio with significant growth potential in GRI

- > €15m growth through occupancy increase and potential rent revaluation
- > €22m increase in GRI due to project pipeline
- > Additional market rental growth to be captured



¹ Based on passing and acquisition total cost

² Acquisition total cost adjusted for improvement capex

³ Acquisition total cost adjusted for improvement and repositioning capex

⁴ Includes certain ERV increases due to improvement capex

⁵ Includes certain ERV increases due to repositioning capex. Repositioning projects includes certain ERV increases due to repositioning projects includes Puerto Somport, Avenida Bruselas, 15 Velazquez, Juan Ignacio Luca de Tena 6, Sagasta 27 and San Fernando (phases I and II)



Creation of the only pure office play on Spain



Transaction fully in line with Colonial's strategic and financial objectives

Office leadership - creating the only pure office play on Spain

- > More than 1.1 million of office GLA with an attractive project pipeline
- > Group GAV of c.€10bn with close to €500m of potential GRI
- > Comfortable credit profile post transaction

KPI	Colonial pre-deal	Axiare	Colonial post-deal
Total GLA above ground (sqm)	852,019 ¹	295,889 ⁶	1,147,9086
Project pipeline (sqm)	139,072 ¹	58,410 ⁶	197,482 ⁶
GAV (€m) – 6/17	8,253 ²	1,710	9,794
Topped-Up GRI (€m)	285 ³	65	350
Potential Topped-Up GRI (€m)	369 ³	102	470
EPRA Vacancy – Office Portfolio 6/17	3.9%	14.3%	5.6%
FFO 6/17 annualized (€m)	74	27	101
LTV	33%4	29%	~ 40% ⁵
Rating	BBB/Baa2	No rating	BBB/Baa2

¹ Colonial GLA as of 9/2017

² Colonial based on 6/17 appraisal adjusted by IN/OUT disposal and acquisition of Arturo Soria (includes value of 15.5% Axiare stake)

³ Colonial data based on 6/17 data adjusted by IN/OUT disposal and acquisition of Arturo Soria

⁴ LTV as of 9/17 based on 6/17 appraisal values

⁵ Pro-forma LTV considering €450m of equity and asset disposals, without considering potential value growth on year end appraisals

⁶ For Axiare only including office GLA above ground



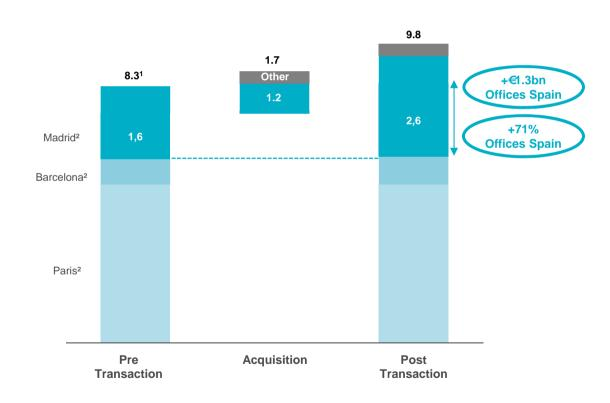
Office leadership - creating the only pure office play on Spain

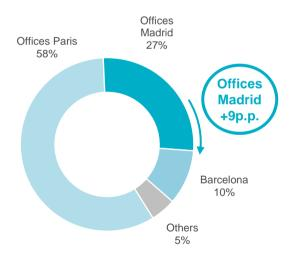
Rebalancing of asset allocation enhancing Madrid exposure

- > Combined portfolio close to €10bn in GAV
- > Increase of Spain office exposure by €1.3bn
- > Increase of Spain portfolio exposure up to 26% (+ 7 p.p.)

GAV (€bn)

GAV (POST-TRANSACTION)





¹ GAV 6/17 adjusted by the IN/OUT disposal & Arturo Soria acquisition at purchase price (includes 15.5% Axiare Stake)

² Office Value

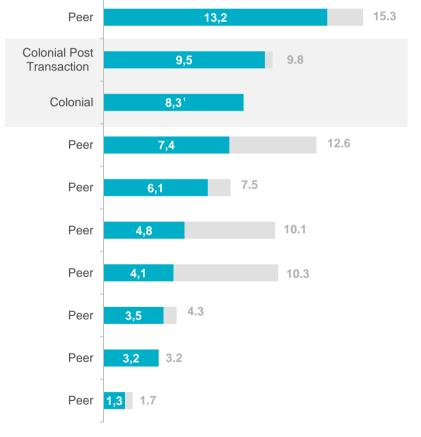
Colonial

Office leadership - creating the only pure office play on Spain

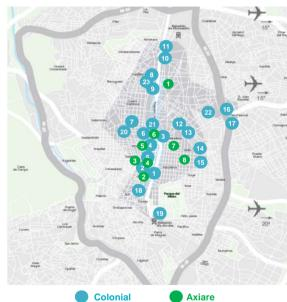
Strong leadership position in European Office Sector

- > Close to €10bn of GAV
- > Consolidating leadership enhancing Madrid exposure
- > Undisputed dominance in Madrid CBD

CONSOLIDATION OF OFFICE LEADERSHIP



CONSOLIDATING LEADERSHIP IN MADRID CITY CENTER (INSIDE M30)



Top Property owners inside M30

	Assets	GLA (sqm)
Colonial + Axiare	31	327,951
Colonial	23	257,625
Peer 1	13	269,737
Peer 2	11	252,743
Peer 3	18	245,251
Peer 4	15	185,434
Peer 5	16	136,346

¹ GAV 6/17 adjusted by the IN/OUT disposal & Arturo Soria acquisition at purchase price (includes 15.5% Axiare Stake)

Rest of portfolio

Office



Reshaping the portfolio & Completing Project Delivery

Attractive project pipeline significantly increasing Colonial's project exposure

- > Solid pipeline of projects allowing to capture value growth and rental revision
- > Target similar approach to Colonial's renowned repositioning program
- > Project deliveries at optimal market timing

ATTRACTIVE PIPELINE

RIBERA DEL LOIRA



P. DE SOMPORT 10-18



SAGASTA 27



JILT6



AVENIDA DE BRUSELAS



SAN FERNANDO I & II



ENHANCING COLONIAL'S PROJECT PIPELINE

	In sqm	Madrid	Barcelona	Paris	Total
	≣axiare	191,716	-	-	191,796
2	Colonial	33,540	54,352	51,180	139,072
2	■axiare + Colonial	225,256	54,352	51,180	330,788
	Additional GRI	€32m	⊗ m (€34m	€74m



Reshaping the portfolio enhancing value add exposure

Enhancing significantly Colonial's value add pipeline

- > Combined platform with more than 197,000 sqm of project pipeline in offices
- > Opportunity to implement "Prime Factory" strategies

ATTRACTIVE VALUE ADD EXPOSURE **INCREASE PROJECT PIPELINE (GLA SQM)** GLA Offices (sqm) Logistics Logistics 133,306 133,306 Project Pipeline 17% 197,482 COLONIAL POST DEAL 58.410 +58,410 sqm 139,072 **Offices** 146.302 Spain 87.892 +64% France Acquisition Pre **Post Transaction Transaction**

¹ Do not include projects in logistic & other non-core assets



Short term and long term enhancement of topline growth

Solid base for sustained top line growth

- > Attractive rebalancing geographic exposure towards Madrid
- > Enhanced bet on Spanish rental price recovery
- > Paris exposure remains at very attractive levels

TOTAL GROWTH AT CURRENT ERV

OPTIMIZED GEOGRAPHICAL MIX



¹ According to Axiare public information June 2017



An attractive pricing level for everybody

Attractive transaction for Axiare and Colonial shareholders

- > Offer price of €18.5 per share representing 13% premium on share price
- > Attractive entry point for Colonial shareholders at 17.59 €/share¹
- > Entry price level offers interesting growth potential

TOTAL SHAREHOLDER RETURN3 - PERFORMANCE YTD **PRICING** Offer price for Axiare shareholders - 18.50 €share Colonial Axiare Since recap. of Spanish sector > +13% premium on share price pre announcement > +16% premium on 6M average share price +67% > +21% premium on last reported NAV Blended price for Colonial: 17.59 €share¹ > Price in line with expected forward looking 2018 NAV First Half 2017 - YoY > Implicit Topped-Up Potential Yield at 5.5% (without rental growth)² > Implicit office capital value below 5,000 €/sqm

¹ Considers 15.5% stake acquired at a blended price of 12.6 €/share

² Based on Potential topped-up GRI post redevelopment at 6/2017 market rents

³ NAV per share growth + dividend yield



Complementary platforms with synergy potential

Additional value creation through crystallization of synergies

- > Annual run-rate synergies of c.€3m-€5m per year, with direct impact on FFO
- > Estimated value creation potential of c.€0.20 to €0.30 per share
- > Replicating best practices of fully integrated platform

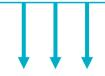
SYNERGIES

- 1. Operating costs savings of c.€3m per annum
- 2. Financing cost optimization on Axiare's debt
- Revenue synergies through integration in a leading office
 platform & replicating best practices across all segments

Operating synergies

Financing synergies

Revenue synergies



Value Creation through Synergies

Annual run rate of c.€3m - €5m

Value per share of c.€20Cts - €30Cts¹

¹ Annualized run rate of synergies capitalized at 3.5%

03 An attractive transaction



Transaction is value enhancing for Colonial's shareholders

Attractive Total Shareholder Return

- > Transaction is highly accretive on FFO from the first year
- > Neutral on 2018 NAV with very attractive mid term accretion
- > Interesting "Alpha" drivers of value creation underpinned by strong rental cycle

ATTRACTIVE TOTAL SHAREHOLDER RETURN

Transaction is cash flow accretive in first year

- > FFO per share clearly above 10% in 2018
- > High double digit accretion from 2019 onwards
- > Synergies adding additional cash flow accretion

Solid mid term NAV growth

- > Transaction neutral on 2018 forward looking NAV
- > Attractive mid term NAV accretion
- > Additional value creation through
 - I. Fully capturing rental cycle
 - II. Colonial's real estate transformation capabilities
 - III. Crystalizing premiums on non-core disposals
 - IV. Capturing full value of operational & financial synergies

IMPACT PER SHARE

Return metric	Short term	Mid term	
EPRA NAV	-		
FFO	1		
Dividends			
Total Shareholder Return			



Fully funded transaction with low execution risk

04 A solid transaction structure

Key terms of the voluntary tender offer

Colonial

Offer with standard conditions with strong starting point

- > Close to 29% stake secured pre takeover bid from former Axiare core shareholders
- > Takeover bid to obtain control of the company
- > Completion expected for end of first half 2018

1. Transaction characteristics & Pricing

- > Colonial has acquired a stake of c.13% in Axiare from several shareholders for a price between 18.25 and 18.50 € per share
- > As a result, Colonial owns a 29% stake in the capital of Axiare
- > The Board of Directors of Colonial has approved launching a voluntary tender offer for the remaining 71% share capital
- > Price of €18.50 per Axiare share
- > Implied acquisition price of €17.59 per Axiare share¹
- > The offer will include standard conditions, in particular 50%+1 ownership acceptance (including the 29% stake owned pre tender offer)
- > Take-over bid fully funded with a mix of debt & equity

2. Timeline

> Announcement of intention to launch public offer: November 13, 2017

> Publication of prospectus: Q1 2018

> Offer acceptance period: Q1 2018 (30 days)

> Expected closing: Q2 2018

¹ Weighted average acquisition price considering the initial 15.5% stake acquired at a blended price of 12.6 €/share.

04 A solid transaction structure



A fully financed transaction with low execution risk

- > Firm interest from Colonial core shareholders for equity underwriting
- > Highly attractive momentum in bond markets
- > Further deleverage through disposal of non-core

SOURCES & USES

Sources		Uses	
Cash & undrawn facilities New bond issuance ²	.¹ €193m €731m	13% stake pre launch ¹ Takeover bid for 71%	€193m €1,071m
Equity raise	€350m³	Illustrative transaction costs	€10m
Sources	€1,274m	Uses	€1,274m

A FULLY FUNDED TRANSACTION

Funding

Transaction fully financed

- 1. Bridge financing in place
- Equity Raise with firm interest from Colonial core shareholders and backstopped by standby volume equity underwritten
- Treasury shares of c.€100m backstopped by an standby volume underwritten
- Issuance of €800m unsecured bond to repay drawn part of bridge facility
- Liquid non-core assets for c.€300m identified to be disposed of in 12 months

Credit Profile remains strong

~ 40% Group LTV

STANDARD &POOR'S Rating Standard & Poor's BBB




Rating Moody's Baa2

Colonial

¹ Acquisition of 13% of Axiare pre launch of tender offer funded by cash and undrawn facilities pre deal

² New unsecured bond issuance of €800m (€731m transaction funding & €69m additional liquidity)

³ €450m including disposal of treasury shares



Accelerating Colonial's Business Plan at optimal market timing



A STRONG OFFICE PLATFORM IN MADRID


- > Complementary Grade A office portfolio of €1.3bn
- > Consolidating dominance in CBD
- > Additional project portfolio
- > Optimal market timing in rental cycle

SOLID STRATEGIC RATIONALE

- > Office leadership consolidating the only pure office play on Spain
- > Attractive rebalancing of geographic allocation
- > Significant enhancement of top line growth profile
- > Increase of growth opportunities
- > Acceleration of Colonial's Business Plan

VALUE ENHANCING TRANSACTION FOR COLONIAL SHAREHOLDERS

- > Attractive entry price
- > Highly accretive in FFO from year one
- > Interesting mid term NAV accretion
- > Value creation through Colonial's prime factory approach
- > Unique scarcity play on high quality offices in Spain
- > Credit profile remains strong



Colonial

Axiare 2017 portfolio acquisitions as of August 2017



PUERTO DE SOMPORT 8

Acquisition date Jan-17

Price €41.5m

Location Madrid

GLA 9,280 sgm



SANT CUGAT

Acquisition dateMar-17Price€19.5mLocationBarcelonaGLA12,000 sqm



CEDRO

Acquisition dateJan-17Price€43.5mLocationMadridGLA17,032 sqm



SAN FERNANDO (PHASE II)

Acquisition dateJun-17Price€38.0mLocationMadrid 1st ringGLA73,464 sqm



MIGUEL ANGEL

Acquisition dateFeb-17Price€53.4mLocationMadrid CBDGLA8,036 sqm



SAGASTA 27

Acquisition dateJun-17Price€18.6mLocationMadrid CBDGLA4,481 sqm

Of Appendix Axiare portfolio overview

















Axiare portfolio overview (cont'd)

















Axiare portfolio overview (cont'd)













Logistics






Axiare portfolio overview (cont'd)




Offices















Axiare portfolio overview (cont'd)



Offices















Axiare portfolio overview (cont'd)















Offices

Logistics

Axiare portfolio overview (cont'd)











Offices

Logistics







© Colonial

